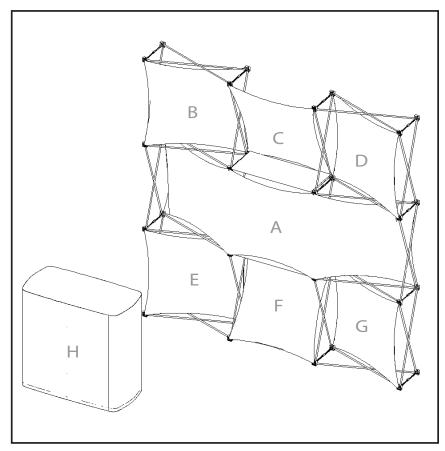


### **EXPRESS Kit D**



Α	Skin	Size	
↓     D   S   S	88" W	88"	W
_`` <u>↓</u>		28"	Н
3x1 [	Double Thread	20	
3x1 Horizontal Double Thread Shown as it will appear on the Xpressions unit			

В	Skin	Size	
Ť	30" W	30"	w
	28″ -h →	x 28″	Н
1x1 Hor	izontal Thread		
1x1 Horizontal Thread Shown as it will appear			

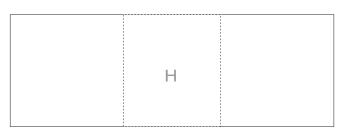
C	Skin	Size	
Ť	28″ W	28"	w
1x1 Vertical Thread		30″	Н
1x1 Vertical Thread Shown as it will appear on the Xpressions unit			

D	Skin	Size	
Ť	30"	30"	W
	28″ -h →	X 28″	Н
1x1 Hori	izontal Thread		
1x1 Horizontal Thread Shown as it will appear			

Ε	Skin	Size	
Ť	30" W	30″	w
	28″ - h —→	x 28"	Н
1x1 Horizontal Thread			
1x1 Horizontal Thread Shown as it will appear on the Xpressions unit			

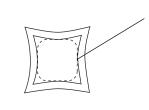
F	Skin	Size	
Ť	28″ W	28"	W
30"		X 30"	Н
1x1 Vertical Thread  1x1 Vertical Thread Shown as it will appear on the Xpressions unit			

G	Skin	Size	
30" W		30" ×	W
	28″ h →	28"	Н
1x1 Hor	izontal Thread		
1x1 Horizontal Thread Shown as it will appear on the Xpressions unit			



100"w x 34.6"h Live Area 30" centered

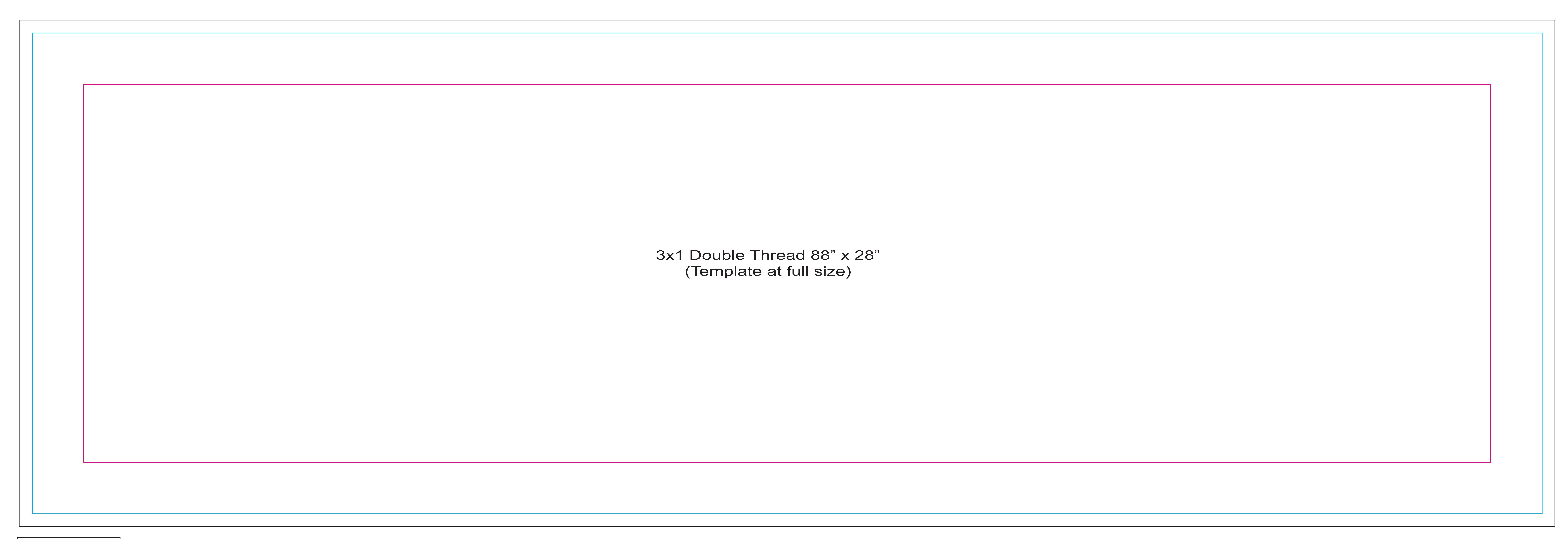
It is recommended that all text and borders be 2" from the finish size



## Focus Area Key

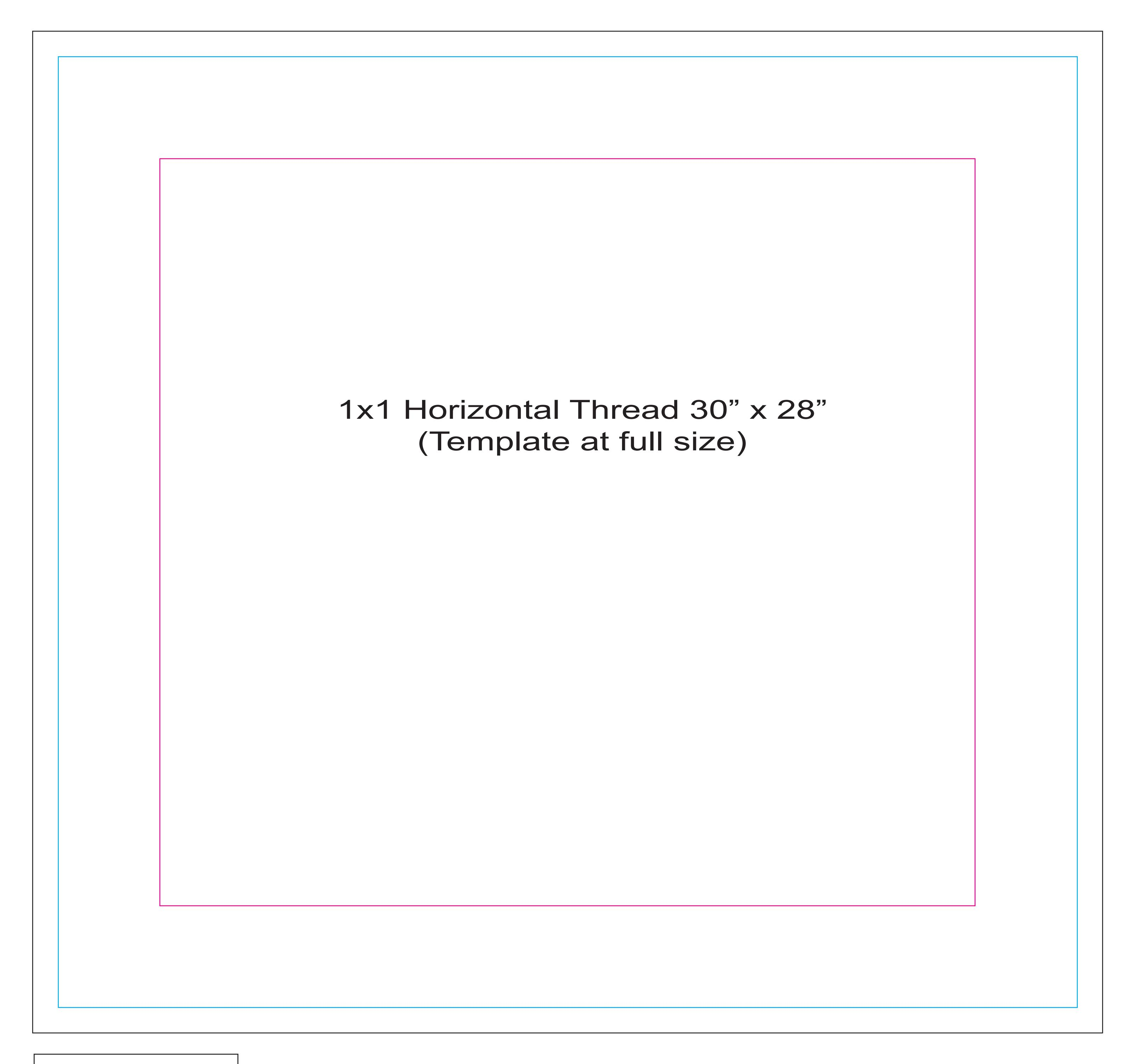
focus area is always 3"-5" inside edge of all four sides on all skin styles and sizes

©2004/Patent Pending



Print Size: 89.5"w x 29.5"h Final Size: 88"w x 28"h

X-FACTOR (Live Area) Shown: 3" in on all sides

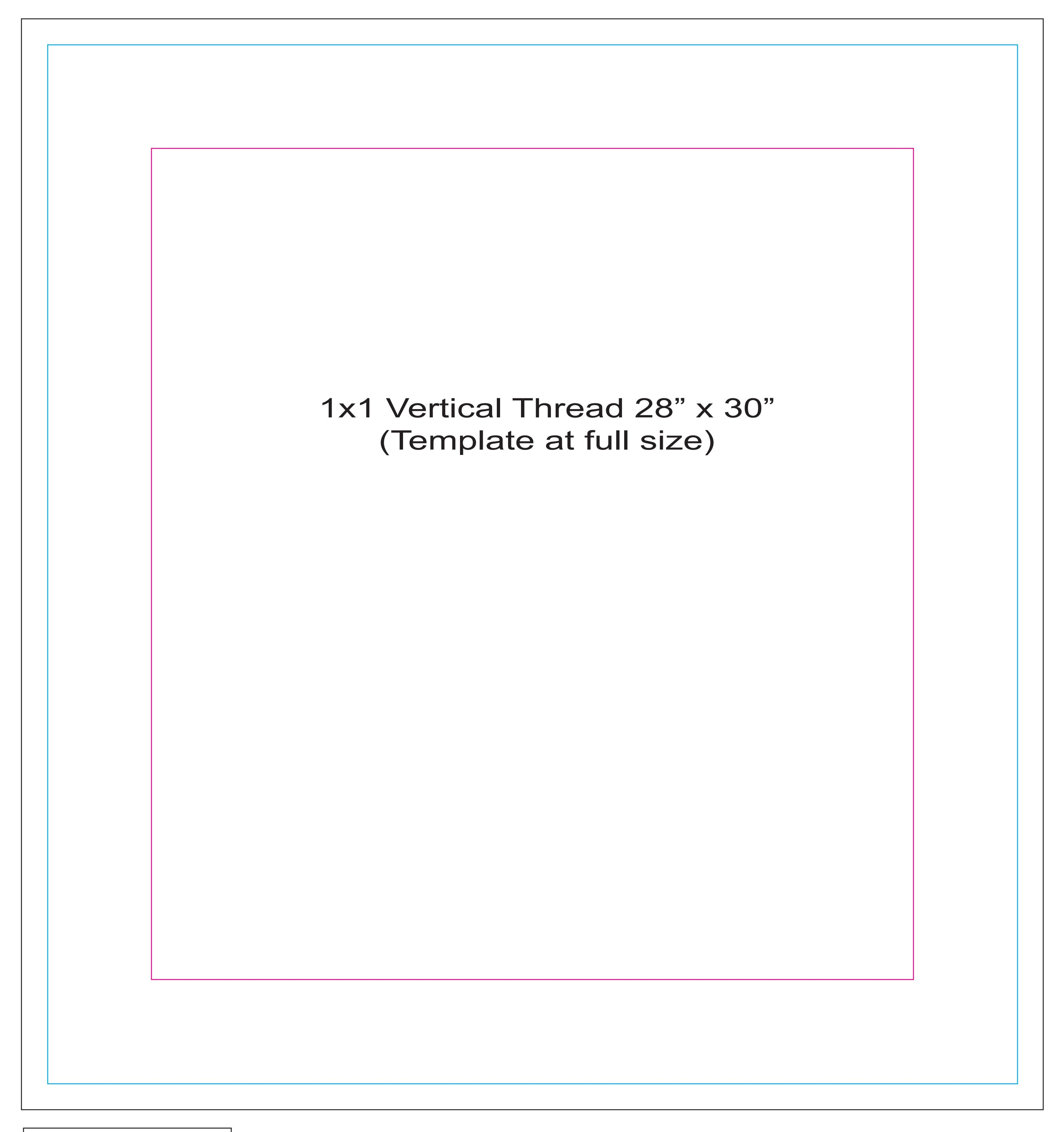


## SKIN B

Print Size: 31.5"w x 29.5"h

Final Size: 30"w x 28"h

X-FACTOR (Live Area) Shown: 3" in on all sides

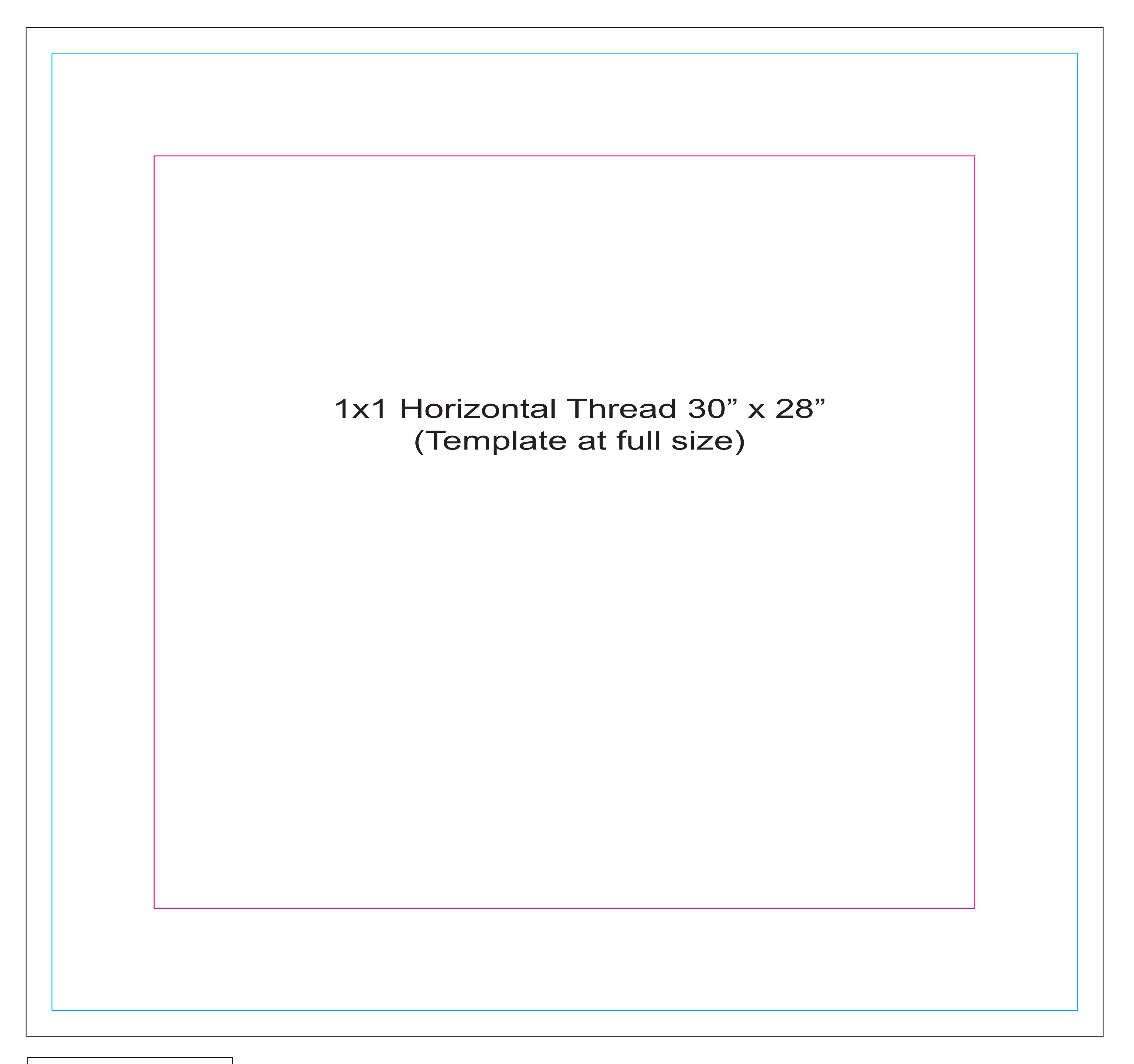




Print Size: 31.5"w x 29.5"h

Final Size: 30"w x 28"h

X-FACTOR (Live Area) Shown: 3" in on all sides




# SKIN D

Print Size: 31.5"w x 29.5"h

Final Size: 30"w x 28"h

X-FACTOR (Live Area) Shown: 3" in on all sides

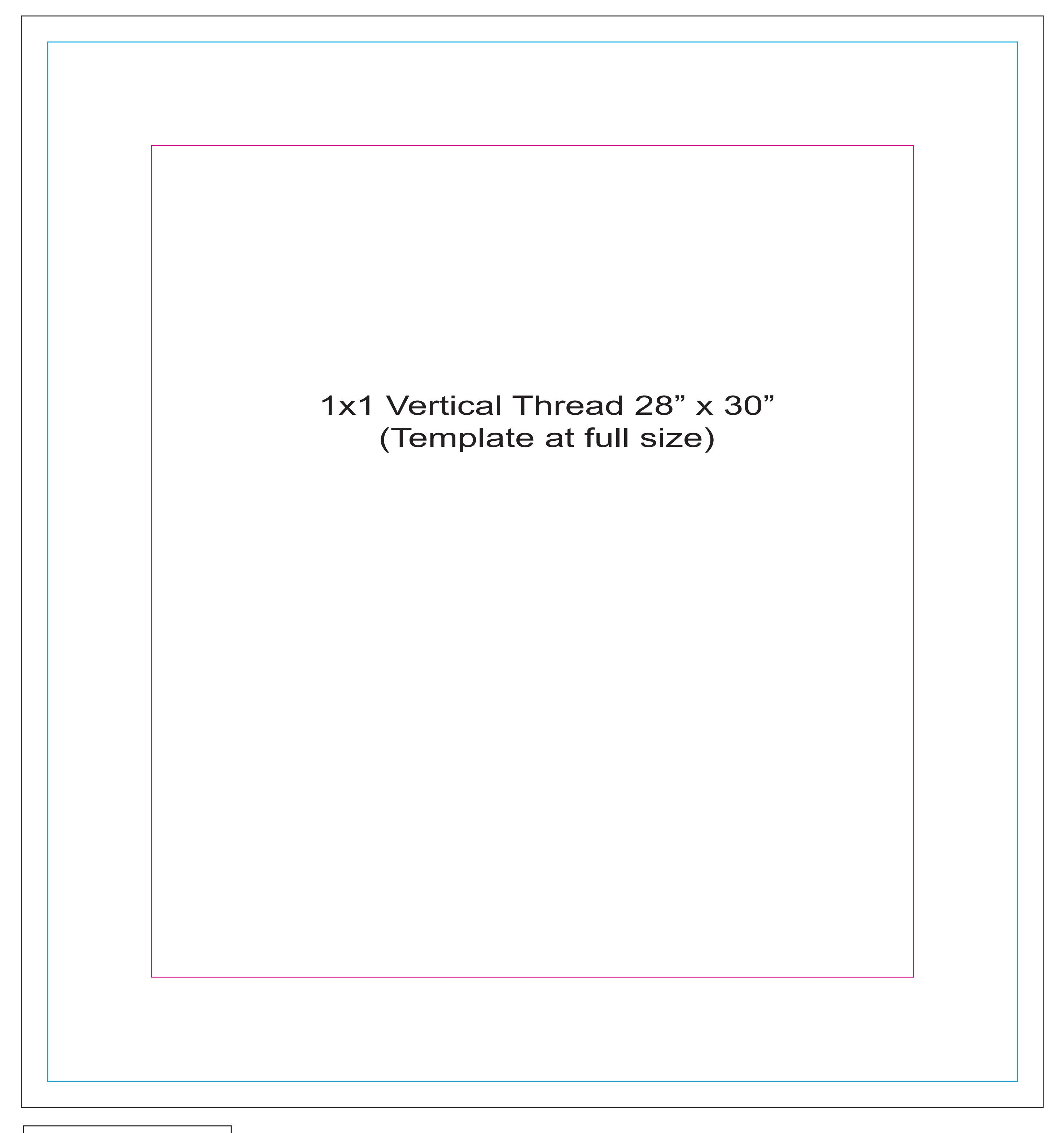


## SKINE

Print Size: 31.5"w x 29.5"h

Final Size: 30"w x 28"h

X-FACTOR (Live Area) Shown: 3" in on all sides

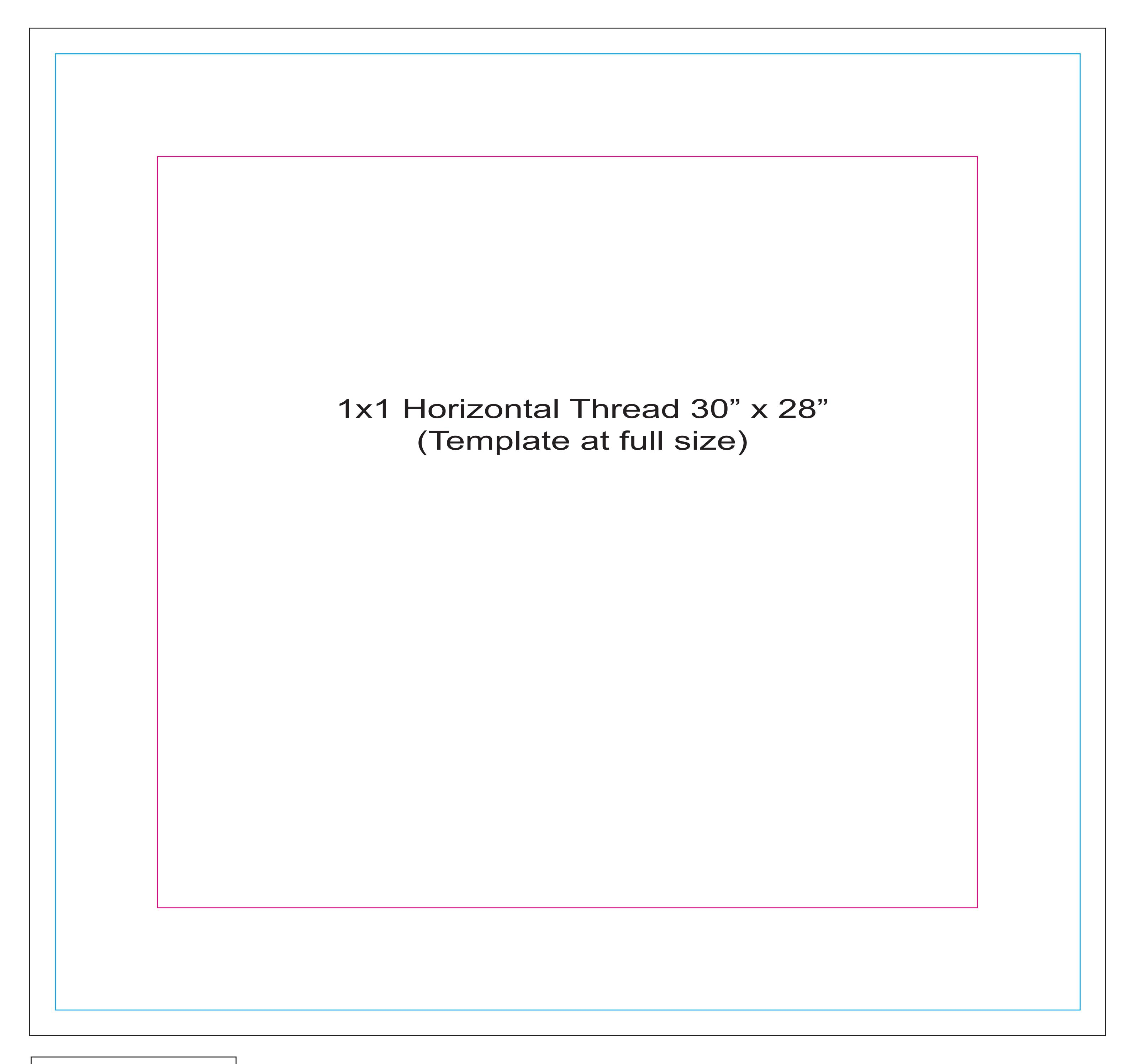


# SKINF

Print Size: 31.5"w x 29.5"h

Final Size: 30"w x 28"h

X-FACTOR (Live Area) Shown: 3" in on all sides



## SKIN G

Print Size: 31.5"w x 29.5"h

Final Size: 30"w x 28"h

X-FACTOR (Live Area) Shown: 3" in on all sides

-------

Express Case Wrap 100"w X 34.6"h
(Template at full size)

-------

# SKINH

Print Size: 101.5"w x 36.1"h
Final Size: 100"w x 34.6"h

Live Area: 30"w x 30"w centered

NOTE: ALL SET UP INSTRUCTIONS APPLY TO THE 4X3 US SKIN SIZES AS WELL



## • File Setup •

FOR GENERAL FILE SETUP CONSULT THE FULL FILE PREP GUIDELINE AT: http://xpressions-snap.com/guidelines.htm

For all XSnap skins we require 1.5" of bleed OVERALL (.75" on all sides). If bleed is not provided to us we will do our best to add/clone your artwork when applicable. If not, we will need to bleed out your image to ensure we have enough for print/finishing. See example below:

Artwork provided w/out bleed



Image bled out for print size



Finished Size



X-Factor

Due to the nature of the Xpressions® graphics, we recommend keeping all artwork elements you do not want distorted (ie text, logos, or faces) 3-5" in on all sides. Examples below:

5" in - least amount of distortion



3" in - distortion becomes more apparent



1" in - distortion very noticeable

