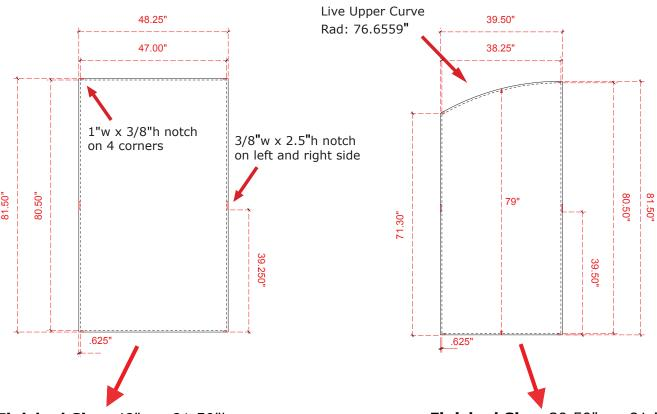


### Sacagawea PS Backwall Graphic Dims VK-1236

Backwall Tension Fabric Graphics (Included)

**NOTE:** Graphic files must be @ 150 dpi Finished Size. DO NOT send Flattened Files. Production can not manipulate the content, proportion or color of these files.



**Finished Size:** 48"w x 81.50"h **Live Area:** 47"w x 80.50"h Add 1/2" bleed around perimeter

Sew 1/2" hook Velcro into **front perimeter** 

Finished Size: 39.50"w x 81.50"h Live Area: 38.25"w x 80.50"h Add 5/8" bleed left and right Add 1/2" bleed top and bottom

Sew 1/2" hook Velcro into **front perimeter** 

**Product Name:** VK-1236

Process: Kaleidoscope Select

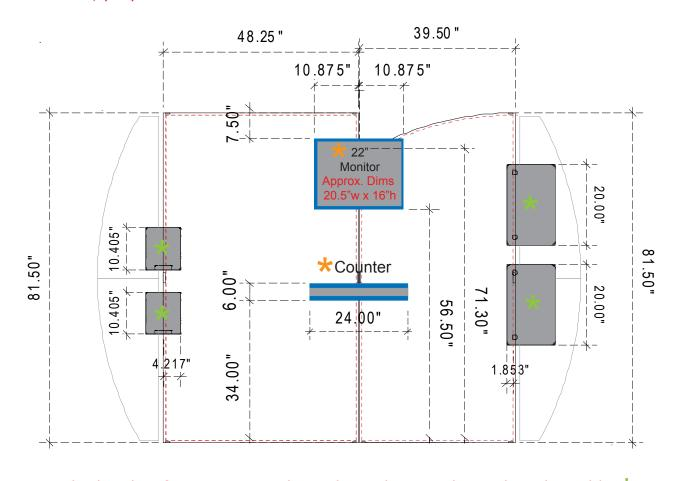
Material: Poly Knit 9

**Effective Date:** 09/20/13





**NOTE:** Graphic files must be @ 150 dpi Finished Size. DO NOT send Flattened Files. Production can not manipulate the content, proportion or color of these files.



Blue Area indicates 3/4" bleed area around the counter and the monitor

**NOTE:** The height of Literature Racks and Graphic Panels can be adjustable. \*

**NOTE:** When adding Monitors and Counters to the Sacagawea unit, portions of the graphic will be covered. Please design graphic layout according to suggested locations.

-See Header Graphic Dims for header locations.

**NOTE:** These dimensions are for graphic layout purposes. Graphic needs to be cut and test fitted to Sacagawea frame.

**Product Name: VK-1236** 

**Effective Date:** 09/20/13

Material: Poly Knit 9

**Process:** Kaleidoscope Select



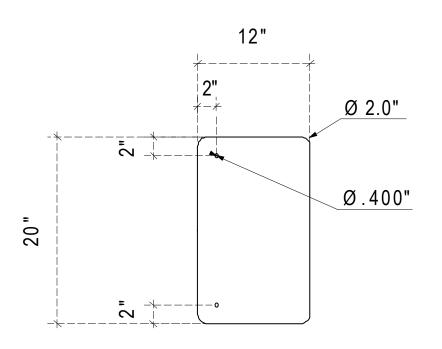


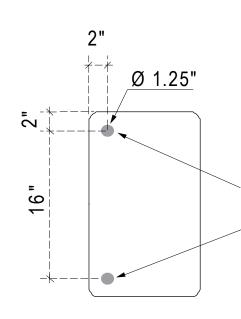
**NOTE:** Graphic files must be @ 150 dpi Finished Size. DO NOT send Flattened Files. Production can not manipulate the content, proportion or color of these files. **Product Name:** VK-1236

**Process:** Direct Print

**Material:** 1/4" Sintra or Plex

**Effective Date:** 09/20/13





**Note:** Portions of graphic panel will be covered with Ø 1.25" screwcaps.

Please design graphic layout according to screwcap locations.





**NOTE:** Graphic files must be @ 150 dpi Finished Size. DO NOT send Flattened Files. Production can not manipulate the content, proportion or color of these files.

**Product Name:** VK-1236

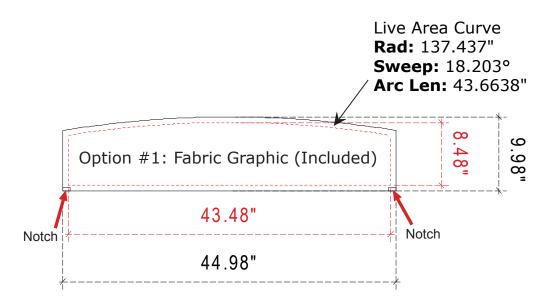
**Process:** Colossus 8-Color/

Direct Print

Material: 1/8" Sintra

**Effective Date:** 09/20/13

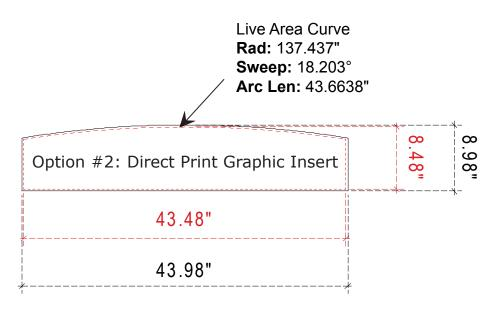
### Header Fabric Graphic



**Finished Size:** 44.98"w x 9.98"h **Live Area:** 43.48"w x 8.48"h

Add 3/4" bleed around perimeter Sew 1/2" Velcro into front perimeter

# 1/4" Direct Print Header Graphic



**Finished Size:** 43.98"w x 8.98"h **Live Area:** 43.48"w x 8.48"h

Add 1/4" bleed around perimeter

### Sacagawea PS Wing Dims VK-1236 10'x10'

SACACAWEA

**NOTE:** Graphic files must be @ 150 dpi Finished Size. DO NOT send Flattened Files. Production can not manipulate the content, proportion or color of these files.

**Product Name:** VK-1236

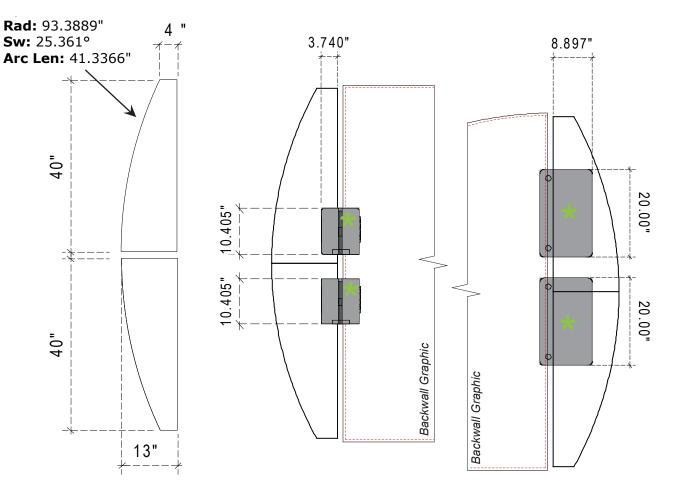
**Process:** Direct Print

**Material:** 1/4" Sintra or Plex

**Effective Date:** 09/20/13

## A small portion of your graphic(s) may be hidden by literature holders/stand offs. Please use these diagrams to position your graphics correctly.

Convex Wing 20' Unit includes (2) Bottom Panels and (2) Upper Panels



\*Note: The height of Literature Racks can be adjustable.

**NOTE:** These dimensions are for graphic layout purposes. Graphic needs to be cut and test fitted to Sacagawea frame.

