Hybrid Pro Modular Kit 08

HP-K-08

Hybrid Pro™ Modular exhibits and counters are a perfect solution for the serious exhibitor. Exhibits feature heavy-duty aluminum extrusion frames and push-fit fabric graphics. Count on making an unforgetable impact with Hybrid Pro Modular exhibit kits, counters, and accessories.



We are continually improving and modifying our product range and reserve the right to vary the specifications without prior notice. All dimensions and weights quoted are approximate and we accept no responsibility for variance. E&OE. See Graphic Templates for graphic bleed specifications.

features and benefits:

- Silver aluminum extrusion frame
- Slot wall
- Single-sided SEG dye-sublimated push-fit fabric
- UV graphic on 6mm white printed Sintra infills
- Kit includes frame, slot wall, one fabric graphic panel, eight white Sintra infills, one counter, one medium monitor mount, one 200 LED floodlight, and two OCH2 and one OCFM molded cases
- Lifetime hardware warranty against manufacturer defects

dimensions:

Hardware

Assembled unit: 114.13"w x 94.5"h x 19.63"d 2898.9mm(w) x 2400.3mm(h) x 498.6mm(d)

Backwall Counter: 25.5"w x 39.2"h x 15.1"d approx. 647.7mm(w) x 995.68mm(h) x 383.54mm(d)

Counter holds max weight 50 lbs / 22.68 kgs

Shipping

Shipping dimensions - ships in 3 cases: 2 OCH2 cases: 52" | x 30" h x 14" d 1320.8mm(l) x 762mm(h) x 355.6mm(d)

1 OCFM case: 49"l x 39"h x 15"d 1245mm(l) x 991mm(h) x 381mm(d)

Approximate shipping weight (entire kit): 300 lbs / 136 kgs

Graphic

Total visual area: UV Graphic Panels A, B, D, E, F, G, H, I (6mm Sintra): 12.28"w x 43.28"h

Dye Sub Graphic Panel C: 47.125"w x 94.375"h

Counter (UV graphic panels): Front: 21.31"w x 35.81"h Sides: 11"w x 35.81"h Door: 17.53"w x 32.18"h

Please be sure to include a 2" bleed around the perimeter of Panel C. Be sure to include a .5" bleed around the perimeter of panels A, B, D, E, F, G, H, I.

Refer to related graphic templates for more information

Visit:

www.exhibitors-handbook.com/ graphic-templates

additional information:

Fabric material: Dye-sublimated fabric and UV printed on 6mm white Sintra

Tabletop color options:



silver







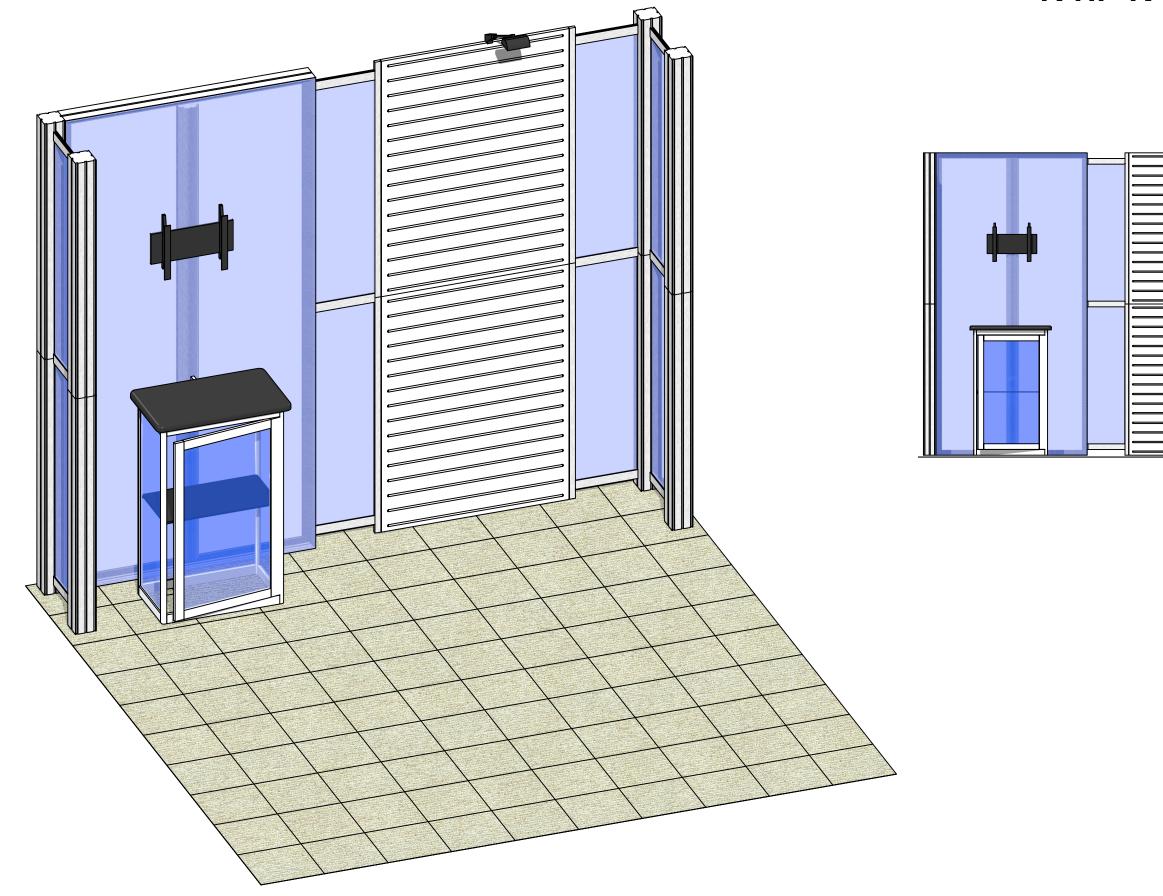
black mahogany natural

*Foreground counter not included

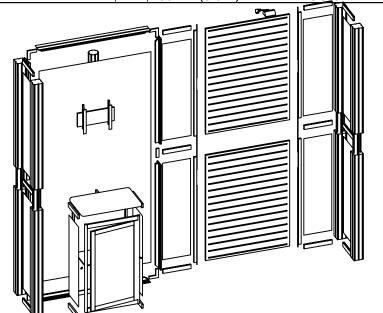
Lights Included: Lumina 200 LED floodlight, straight arm and adjustable head, black finish, 19.5" from end to end

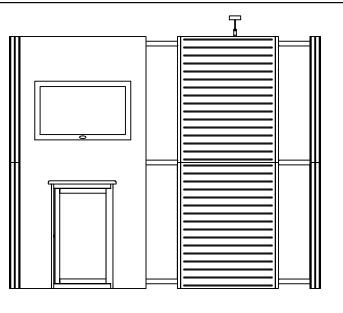
Medium monitor bracket holds 26-40" LCD, maximum weight: 50 lbs / 22.68 kgs

R-HP-K-08



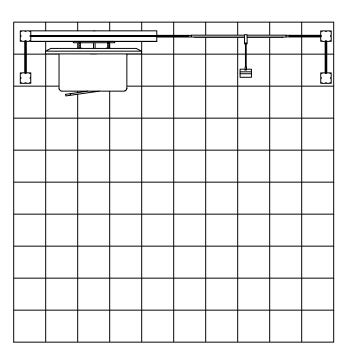
Code	# Description	
IB2	2 PH INLINE CONNECTOR	
CB9	4 CB9 CORNER BRACKET	
R9	2 1200MM (47.24") PHFC4 EXTRUSION WITH MITRE CUT BOTH ENDS	
R10	2 1200MM (47.24") PHFC4 EXTRUSION WITH MITRE CUT 1 END FOR CB9 ONE END-IB2 HOLES ONE END	
MM-MB	1 MEDIUM MONITOR BRACKET FOR MONITORS 15"-40"	
GRAPHIC A	1 94 1/2" (H) X 47 1/4" (W) SINGLE SIDED DYESUB GRAPHIC W/ FCE-2 (SEG) ON PERIMETER	
R15	8 1200MM (47.24") 100MM PM4S2 SQUARE EXTRUSION WITH PH2 STOP AT 305MM BOTH ENDS	
LEDL10S	1 LED SPOTLIGHT,3M,UL PLUG W/TRANSFORMER SILVER	
R8	12 300MM (11.81") PH EXTRUSION WITH LOCKS 2 ENDS	
R12	2 1155MM (45.47") 100MM PM4R8 ROUND EXTRUSION WITH PH2 STOP AT 305MM AND 1 LOCK OTHER END	
R14	1 300MM (11.81") PM4D CONNECTOR WITH TENSION GLIDES	
R47	2 1200MM x 900MM LAMINATE SLOTWALL PANEL	
GRAPHIC B6	1 12 1/4" (H) X 43 1/4" (W) DSG GRAPHIC ON 6MM WHITE SINTRA	
GRAPHIC B5	1 12 1/4" (H) X 43 1/4" (W) DSG GRAPHIC ON 6MM WHITE SINTRA	
GRAPHIC B8	1 12 1/4" (H) X 43 1/4" (W) DSG GRAPHIC ON 6MM WHITE SINTRA	
GRAPHIC B7	1 12 1/4" (H) X 43 1/4" (W) DSG GRAPHIC ON 6MM WHITE SINTRA	
GRAPHIC B4	1 12 1/4" (H) X 43 1/4" (W) DSG GRAPHIC ON 6MM WHITE SINTRA	
GRAPHIC B3	1 12 1/4" (H) X 43 1/4" (W) DSG GRAPHIC ON 6MM WHITE SINTRA	
GRAPHIC B2	1 12 1/4" (H) X 43 1/4" (W) DSG GRAPHIC ON 6MM WHITE SINTRA	
GRAPHIC B1	1 12 1/4" (H) X 43 1/4" (W) DSG GRAPHIC ON 6MM WHITE SINTRA	
R13	4 600MM (23.62") PM4D CONNECTOR WITH TENSION GLIDES	
P180-1200	4 1200MM (47.24") P180 EXTRUSION	
L180N-900	4 900MM (35.43") 180N DEGREE SILVER LINK EXTRUSION	
L180N-600	2 600MM (23.62") 180N DEGREE SILVER LINK EXTRUSION	
V-CU-CAB-01-S	1 292MM X 553 (11 1/2" X 21 3/4") INTERNAL SHELF FOR V-CU-CAB-01	
R50	4 280MM (11") PH WITH SLIDE LOCK AT BOTH ENDS	
GRAPHIC E1	1 922MM X 292MM (36 5/16" X 11 1/2") SIDE SINTRA/FOAMEX	
GRAPHIC E2	1 922MM X 292MM (36 5/16" X 11 1/2") SIDE SINTRA/FOAMEX	
R53	1 581MM X 1000MM (22 7/8" X 39 3/8") FRONT FRAME W/GFX INFILL	
R52	1 581MM X 1000MM (22 7/8" X 39 3/8") CABINET DOOR W/GFX INFILL	
V-SS1	4 SHELF SUPPORT	
V-CW-CT-01	1 384MM X 646MM (15 1/8" X 25 7/16") HYBRID RECTANGLE TOP	
R48	1 100MM (3.94") PH1 EXTRUS <u>I</u> ON WITH LOCKS 2 ENDS	

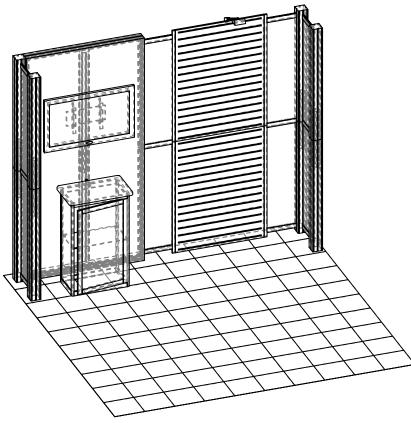


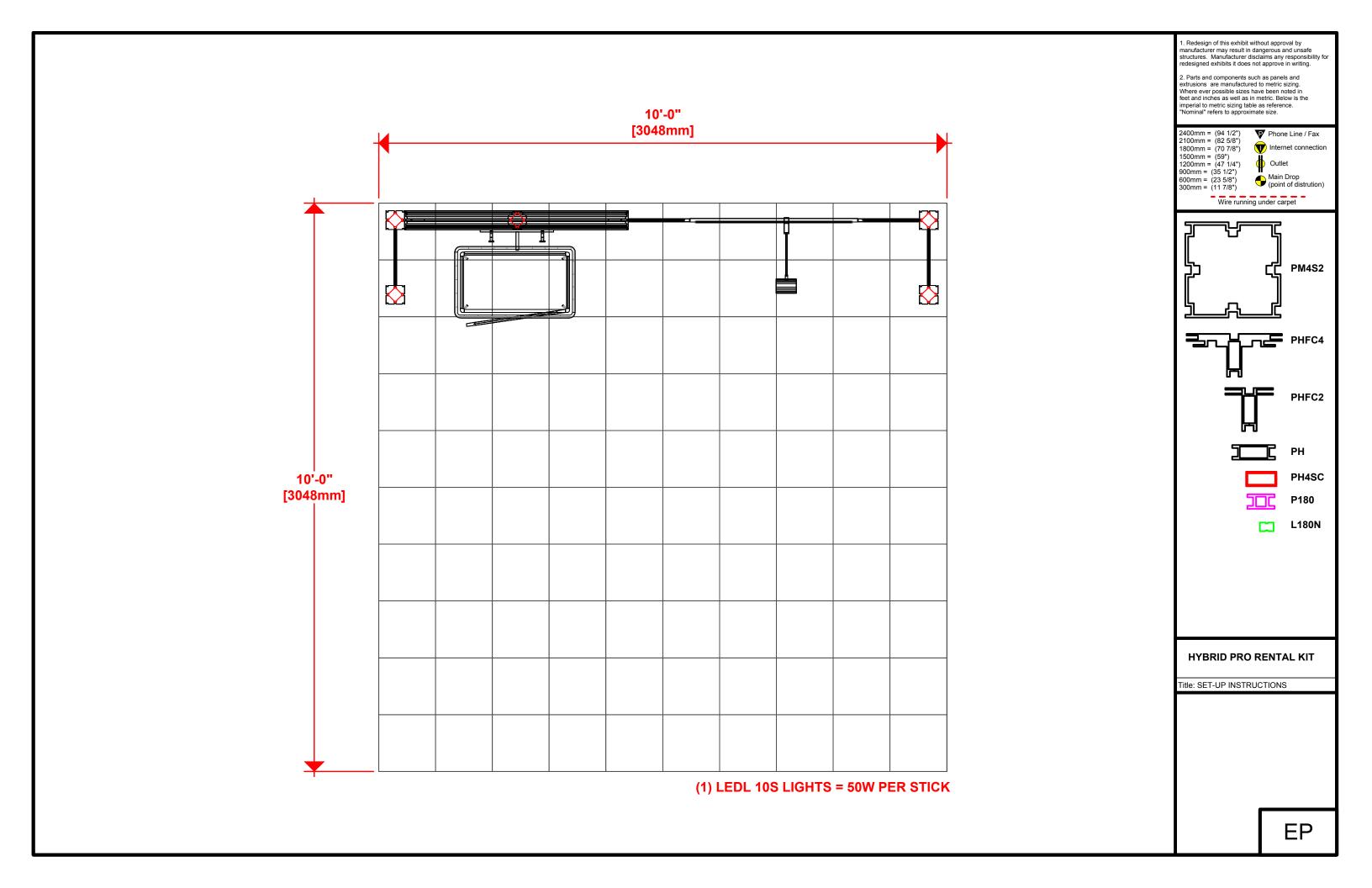


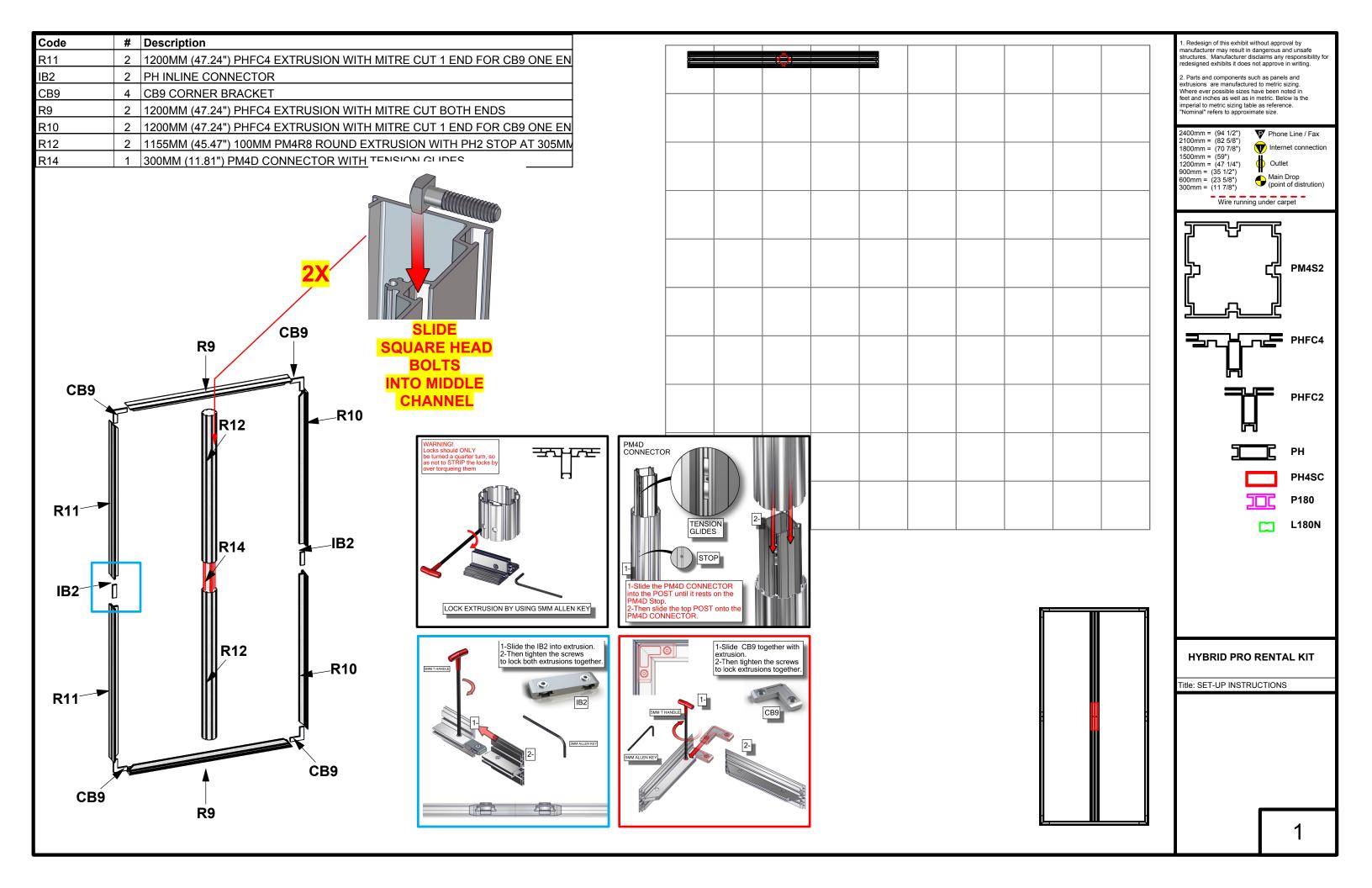
BOM

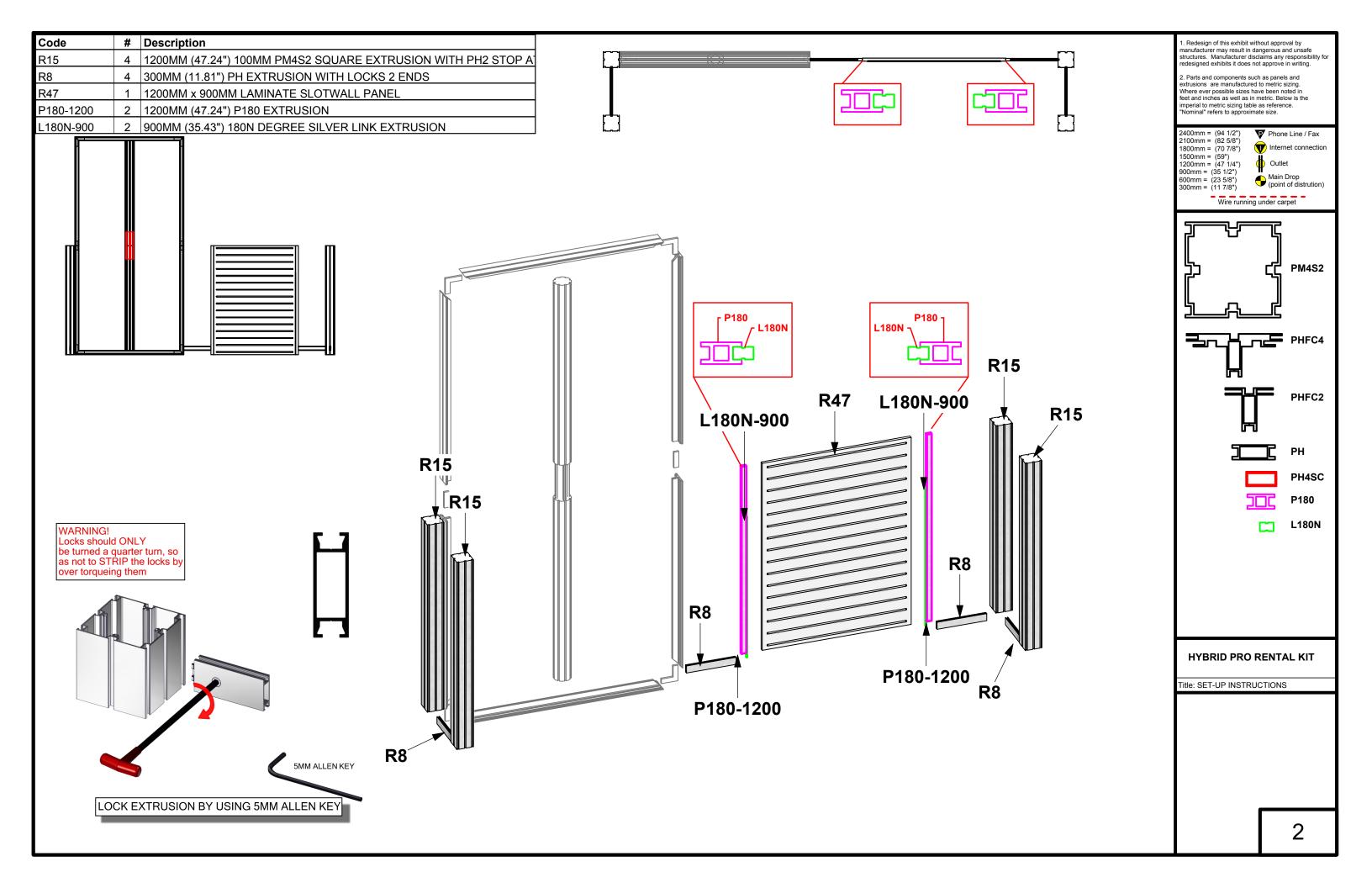
R-HP-K-08

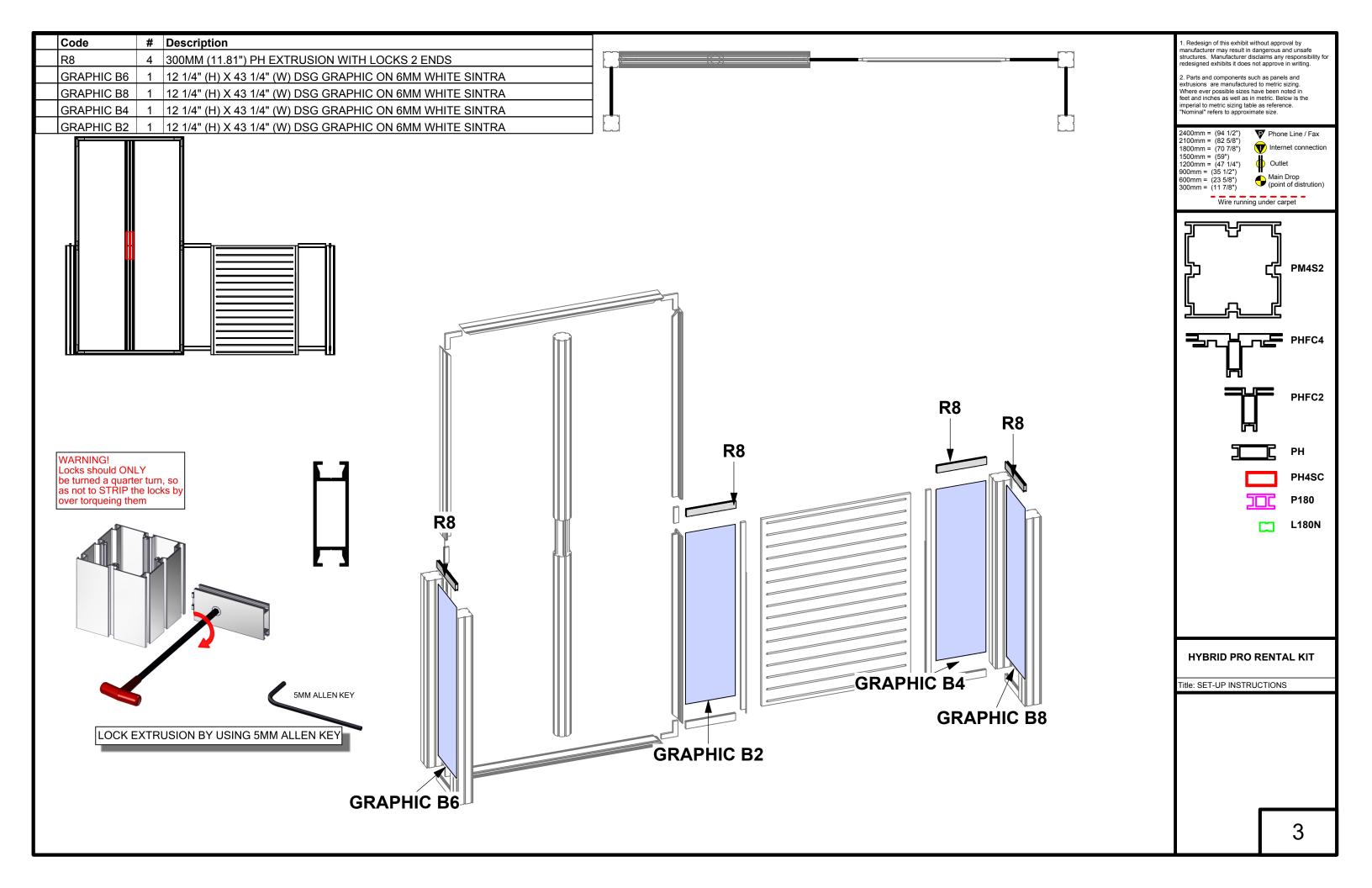


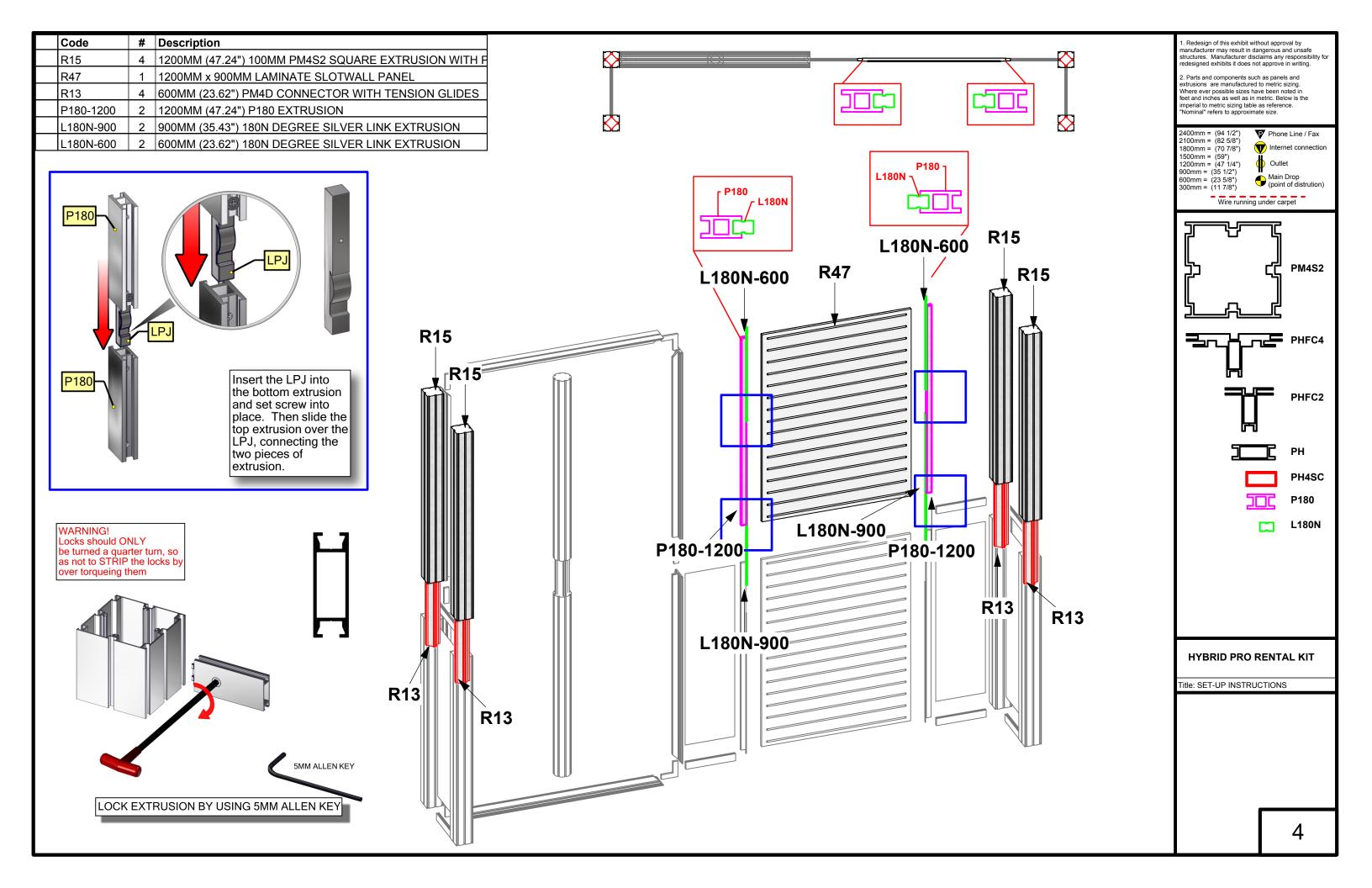


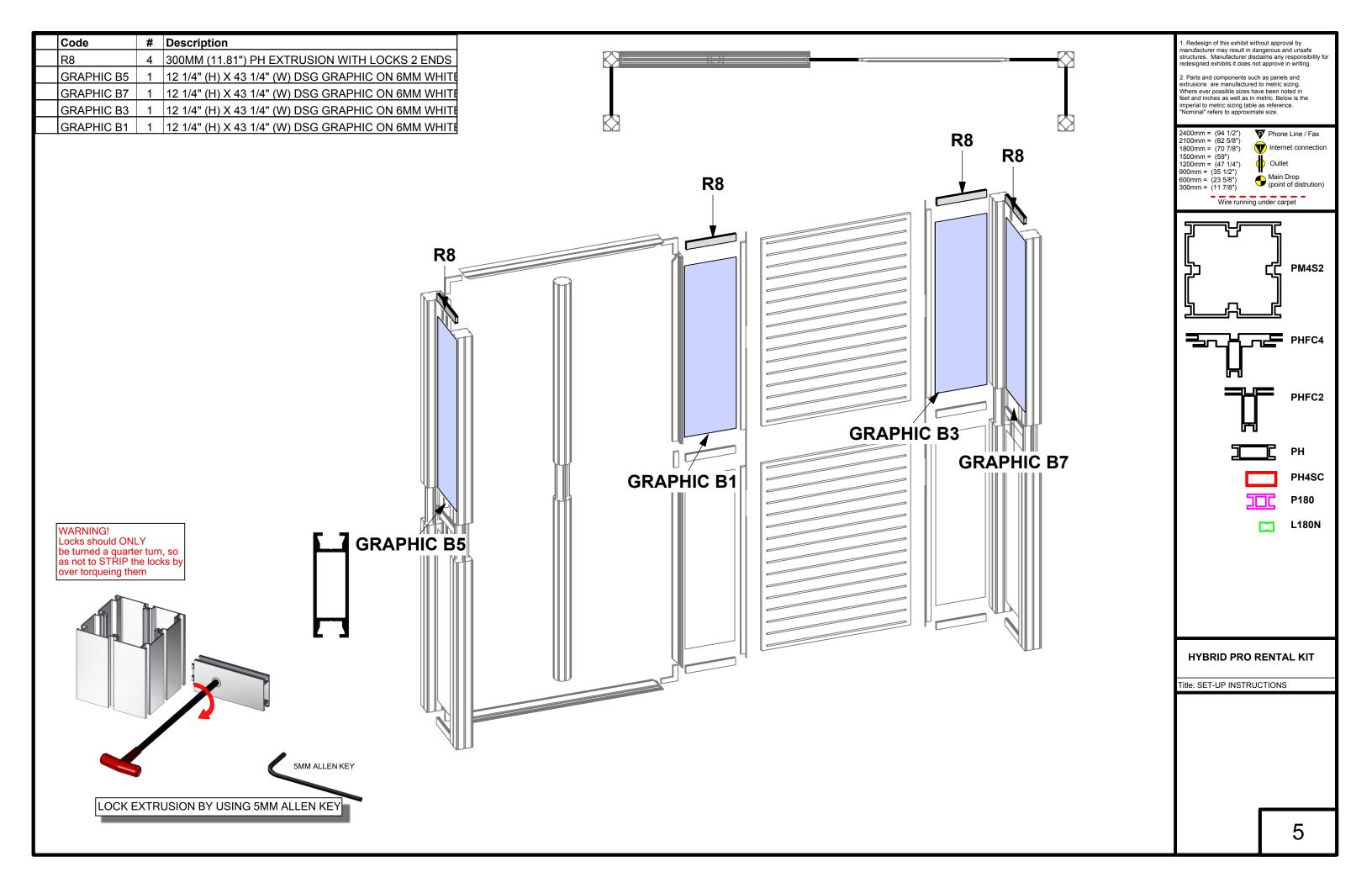






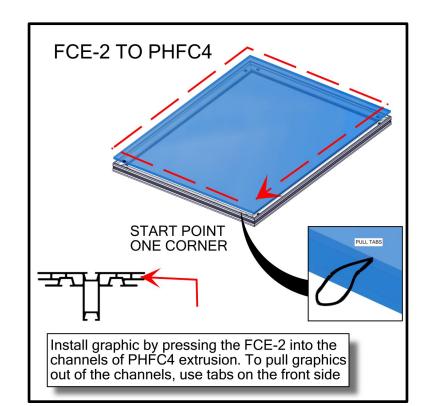


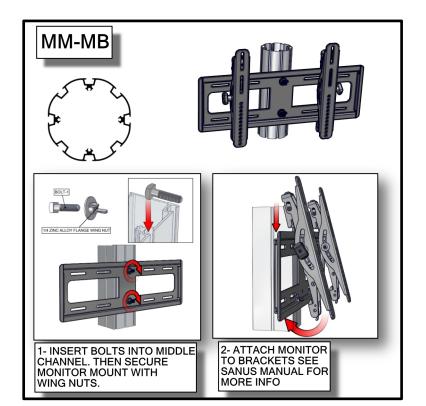


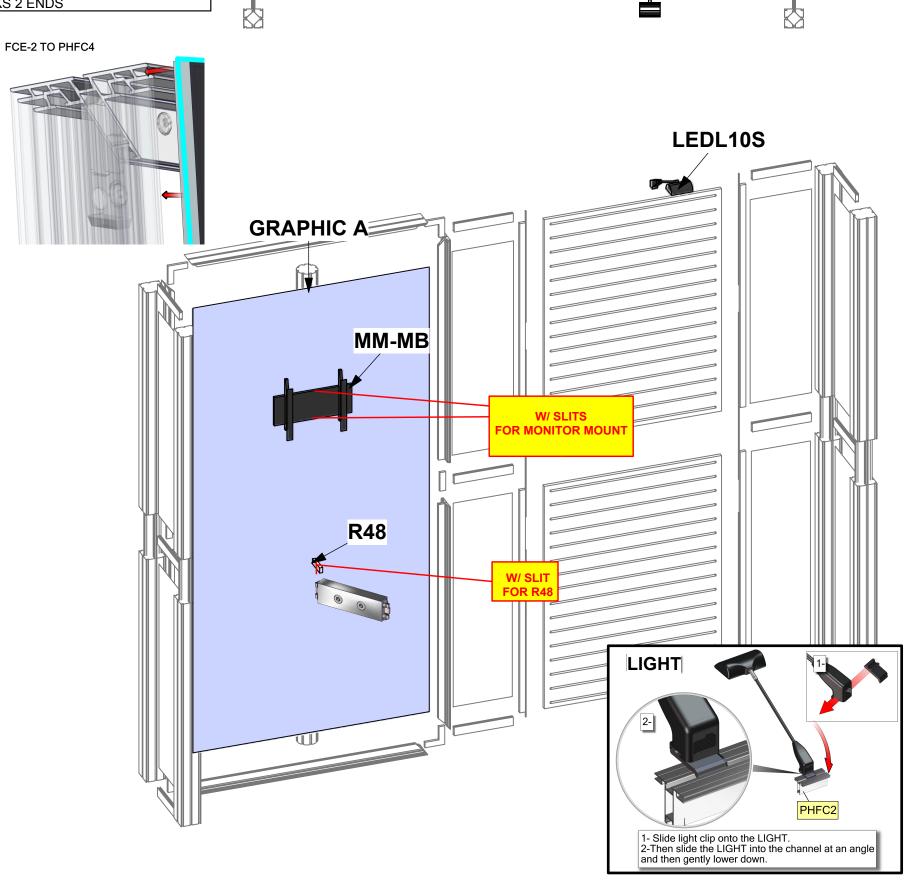


	Code	#	Description
	MM-MB	1	MEDIUM MONITOR BRACKET FOR MONITORS 15"-40"
	GRAPHIC A	1	94 1/2" (H) X 47 1/4" (W) SINGLE SIDED DYESUB GRAPHIC W/ FCE-2 (SEG) O
	LEDL10S	1	LED SPOTLIGHT,3M,UL PLUG W/TRANSFORMER SILVER
·	R48	1	100MM (3.94") PH1 EXTRUSION WITH LOCKS 2 ENDS







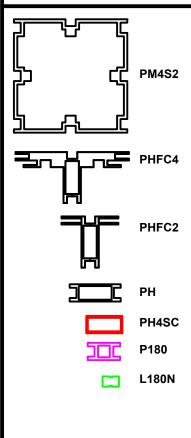


 Redesign of this exhibit without approval by manufacturer may result in dangerous and unsafe structures. Manufacturer disclaims any responsibility for redesigned exhibits it does not approve in writing.

Parts and components such as panels and extrusions are manufactured to metric sizing. Where ever possible sizes have been noted in feet and inches as well as in metric. Below is the imperial to metric sizing table as reference. "Nominal" refers to approximate size.

2400mm = (94 1/2")
2100mm = (82 5/8")
1800mm = (70 7/8")
1500mm = (59")
1200mm = (47 1/4")
900mm = (35 1/2")
600mm = (35 8")
300mm = (11 7/8")

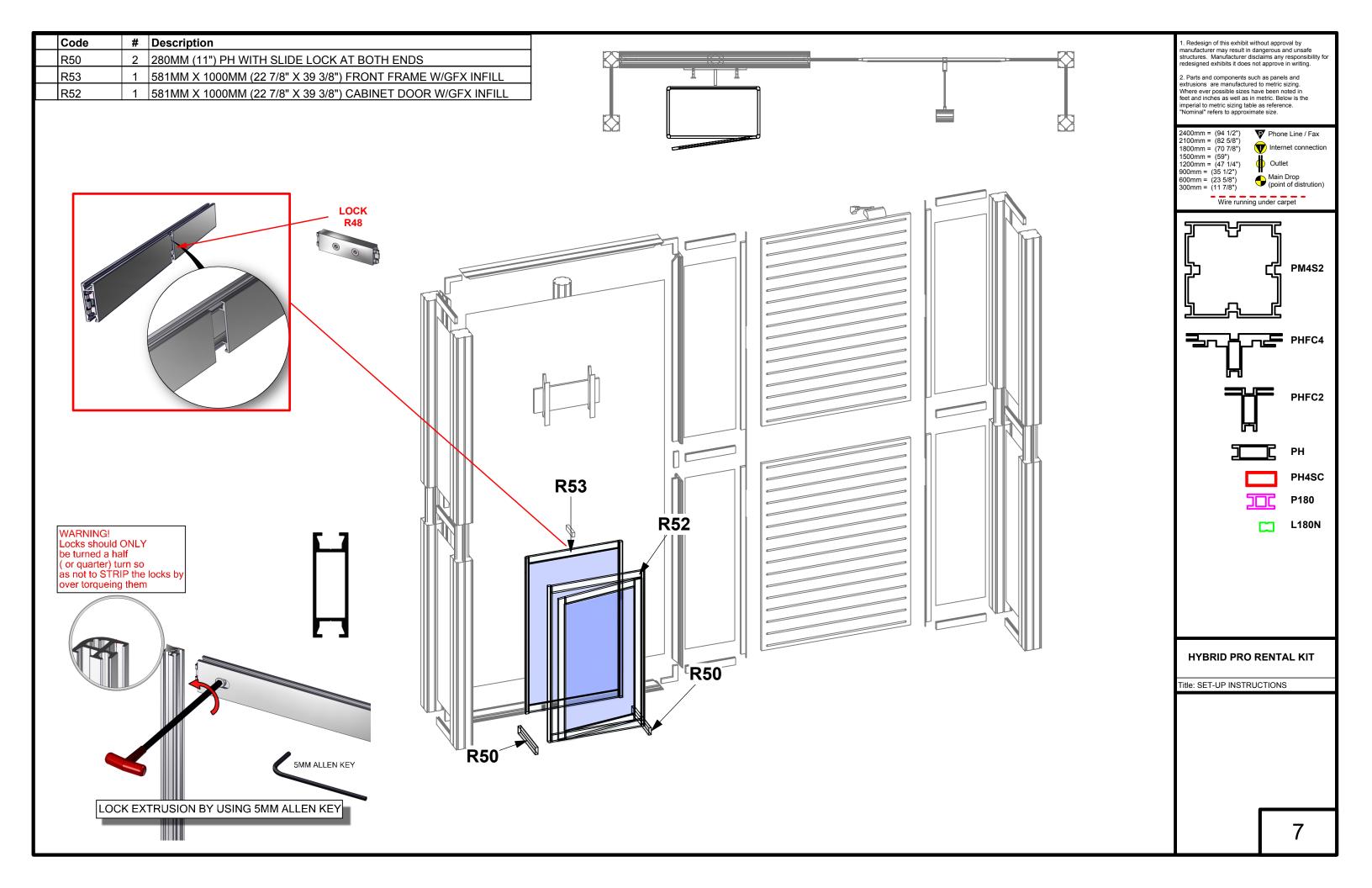
Wire running under carpet



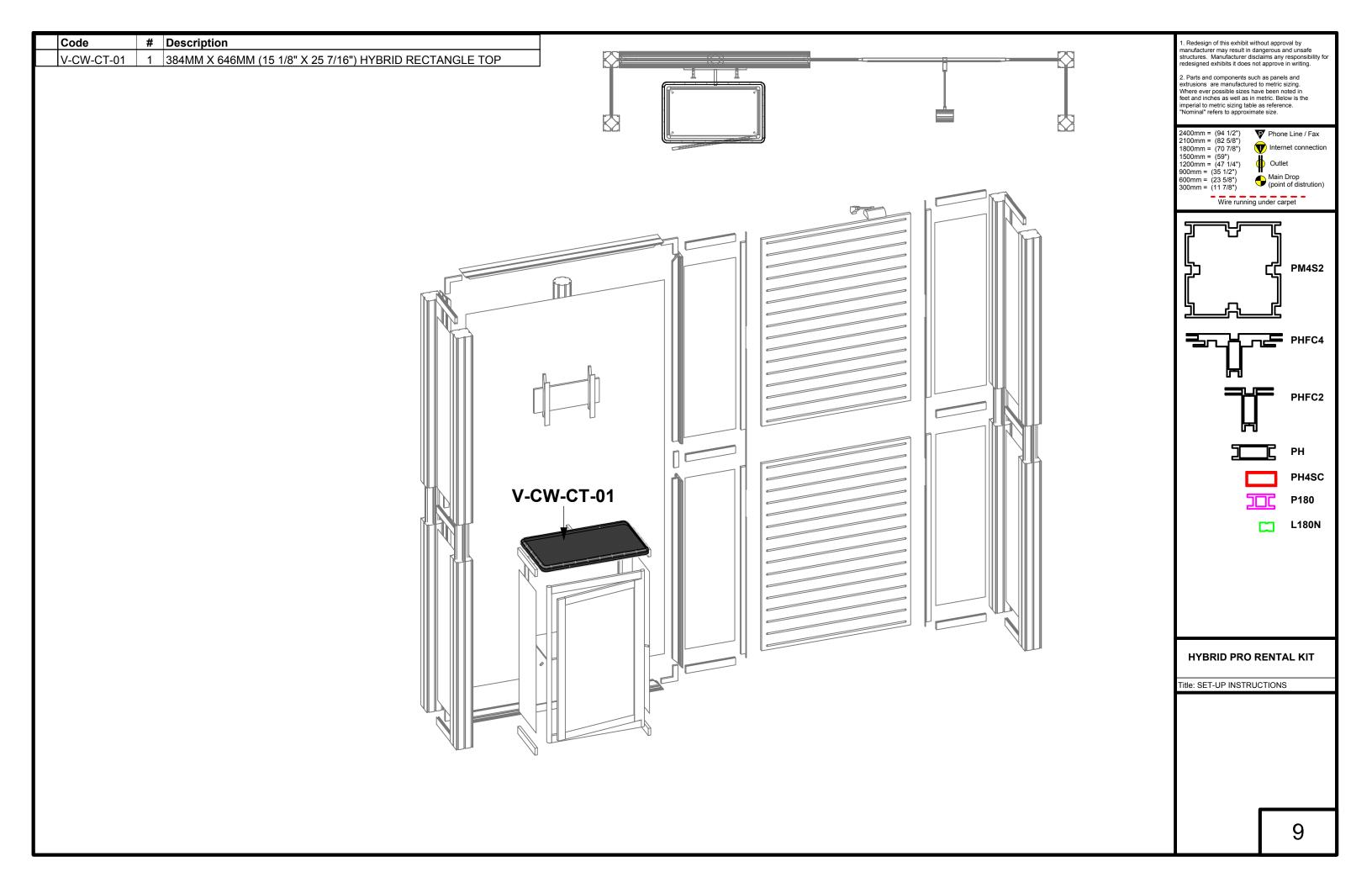
HYBRID PRO RENTAL KIT

Title: SET-UP INSTRUCTIONS

6



Code # Description	Redesign of this exhibit without approval by manufacturer may result in dangerous and unsafe
INT SHELF 1 292MM X 553 (11 1/2" X 21 3/4") INTERNAL SHELF FOR V-CU-CAB-01	structures. Manufacturer disclaims any responsibility for redesigned exhibits it does not approve in writing.
R50 2 280MM (11") PH WITH SLIDE LOCK AT BOTH ENDS	Parts and components such as panels and extrusions are manufactured to metric sizing.
GRAPHIC E1 1 922MM X 292MM (36 5/16" X 11 1/2") SIDE SINTRA/FOAMEX	Where ever possible sizes have been noted in feet and inches as well as in metric. Below is the imperial to metric sizing table as reference.
GRAPHIC E2 1 922MM X 292MM (36 5/16" X 11 1/2") SIDE SINTRA/FOAMEX	"Nominal" refers to approximate size.
V-SS1 4 SHELF SUPPORT	2400mm = (94 1/2") 2100mm = (82 5/8") Phone Line / Fax
SS1 SS1 Solide the SS1 into the round SS1 channel	1800mm = (70 7/8") 1500mm = (59") 1200mm = (35 1/2") 600mm = (23 5/8") 300mm = (11 7/8") Wire running under carpet PM4S2 PHFC4 PHFC4
to the desired height. Then turn clockwise to tighten the SS1 into place. R50 WARNING! Locks should ONLY be turned a half (or quarter) turn so as not to STRIP the locks by over torqueing them	PH PH4SC P180 L180N
V-SS1 V-SS1	
V-SS1	HYBRID PRO RENTAL KIT
	Title: SET-UP INSTRUCTIONS
	THE SET OF INSTRUCTIONS
GRAPHIC E2 SMM ALLEN KEY GRAPHIC E1	
5MM ALLEN KEY GRAPHIC E1	
LOCK EXTRUSION BY USING 5MM ALLEN KEY	
	8




PACKING INSTRUCTIONS




(1) R47



(1) R47



(8) R15, (2) R13



(2) R9, (2) R10, (2) R11, (2) R12



(4) P180-1200, (4) L180N-900 (12) R8, (1) R14



HARDWARE









(1) MEDIUM MONITOR BRACKET (1) STEAMER, HARDWARE BOX



(1) V-CW-CT-01, (1) INTERNAL SHELF



(1) R53, (4) R50, (1) R48



(1) R52



(2) LED LIGHTS



CASE # 2



