
## **Hybrid Pro Modular Kit 07**

#### HP-K-07

Hybrid Pro<sup>™</sup> Modular exhibits and counters are a perfect solution for the serious exhibitor. Exhibits feature heavy-duty aluminum extrusion frames and push-fit fabric graphics. Count on making an unforgetable impact with Hybrid Pro Modular exhibit kits, counters, and accessories.



We are continually improving and modifying our product range and reserve the right to vary the specifications without prior notice. All dimensions and weights quoted are approximate and we accept no responsibility for variance. E&OE. See Graphic Templates for graphic bleed specifications.

### features and benefits:

- Silver aluminum extrusion frame
- Single-sided SEG dye-sublimated push-fit fabric graphics
- Pillowcase fabric graphic
- Easy step-by-step instructions

- Kit includes frame, side/top white accent, three fabric graphic panels, three pillowcase fabric graphics, one counter, one medium monitor mount and two OCH2 and one OCE molded cases
- Lifetime hardware warranty against manufacturer defects

### dimensions:

Hardware

Assembled unit:

115.25" w x 95.63" h x 79.25" d 2927.35mm(w) x 2429mm(h) x 2012.95mm(d)

Counter:

30.63" w x 40.5" h x 18.75" d 778mm(w) x 1028.7mm(h) x 476.25mm(d)

Shipping

Shipping dimensions - ships in 3 cases: 2 OCH2 cases: 52"l x 30"w x 14"h 1320.8mm(l) x 762mm(w) x 355.6mm(h)

1 OCE case: 40"l up to 66"l x 18"w x 18"h 1016mm up to 1676.4mm(l) x 457.2mm(w) x 457.2mm(h)

Approximate shipping weight (entire kit): 317 lbs / 144 kgs

Graphic

Total visual area: Panels A & C: 23.49"w x 94.375"h

Panel B: 47 125"w x 94 375"h

Dye Sub Fabric Structure D (double-sided pillowcase).

Top Panel: 24"w x 115.37"h Side Panels: 24"w x 110.932"h

Counter:

Front Wrap Panel: 73.25"w x 39.38"h Back Door Panel: 11.48"w x 39.38"h

Please be sure to include a 2" bleed around the perimeter of panel B and 5" bleed for the fabric structure D.

Refer to related graphic templates for more information

Visit:

www.exhibitors-handbook.com/ graphic-templates

## additional information:

Fabric material: Dye-sublimated fabric

Laminate counter color options:



dove

grey









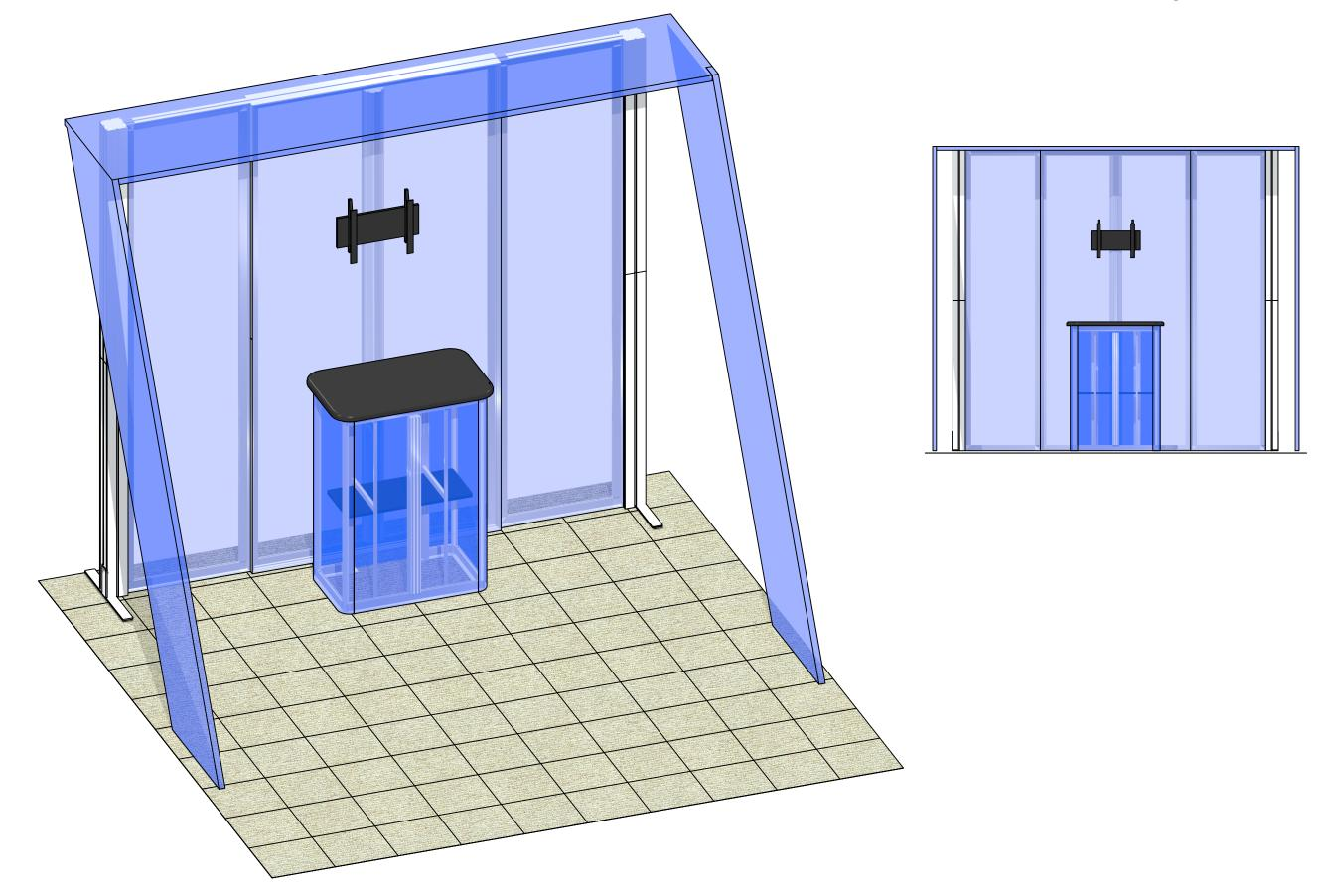
fusion maple Counter holds max weight 50 lbs / 22.68 kgs

Medium monitor bracket holds 26-40" LCD, maximum weight: 50 lbs / 22.68 kgs

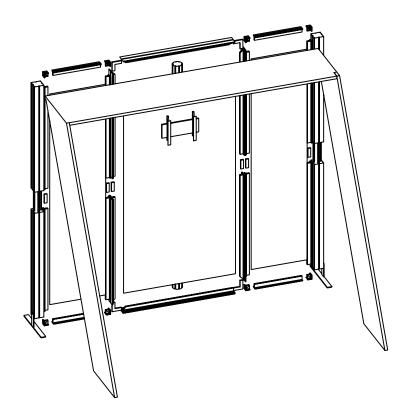
White laminate side/top accent structure

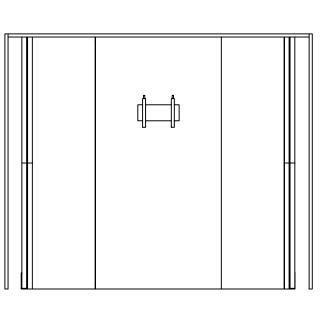
\*LCD monitor not included

## R-HP-K-07




Code	#	Description
MM-MB	1	MEDIUM MONITOR BRACKET FOR MONITORS 15"-40"
R9	2	1200MM (47.24") PHFC4 EXTRUSION WITH MITRE CUT BOTH ENDS
R27	4	1200MM (47.24") PHFC4 EXTRUSION WITH MITRE CUT 1 END FOR CB9 ONE END-IB2 HOLES ONE END
R55	4	510MM (20.08") PHFC2 EXTRUSION WITH LOCKS 2 ENDS
R19	8	1155MM (45.47") PHFC2 EXTRUSION WITH IB2 HOLE ONE SIDE-WITH LOCK 1 END WITH SIDE CAM LOCKS
R15	4	1200MM (47.24") 100MM PM4S2 SQUARE EXTRUSION WITH PH2 STOP AT 600MM
GRAPHIC B	1	94 1/2" (H) X 47 1/4" (W) SINGLE SIDED DYESUB GRAPHIC W/ FCE-2 (SEG) ON PERIMETER
GRAPHIC A2	1	94 1/2" (H) X 23 5/8" (W) SINGLE SIDED DYESUB GRAPHIC W/ FCE-2 (SEG) ON PERIMETER
R12	2	1155MM (45.47") 100MM PM4R8 ROUND EXTRUSION WITH LOCKS 1 END WITH PH2 STOP AT 155MM
R13	2	600MM (23.62") PM4D CONNECTOR WITH TENSION GLIDES
IB2	6	PH INLINE CONNECTOR
CB9-S	8	50MM SQUARE PHCF2 CORNER BRACKET
GRAPHIC A1	1	94 1/2" (H) X 23 5/8" (W) SINGLE SIDED DYESUB GRAPHIC W/ FCE-2 (SEG) ON PERIMETER
CB9	4	CB9 CORNER BRACKET
CUSTOM FS	1	APPROXIMATELY 8' X 10' X 8' CUSTOM FABRIC STRUCTURE - TO PACK INTO OCE -
R14	1	300MM (11.81") PM4D CONNECTOR WITH TENSION GLIDES
SW-FOOT	2	SMARTWALL SUPPORT FOOT

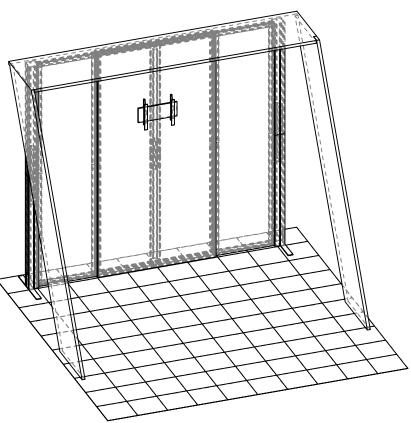


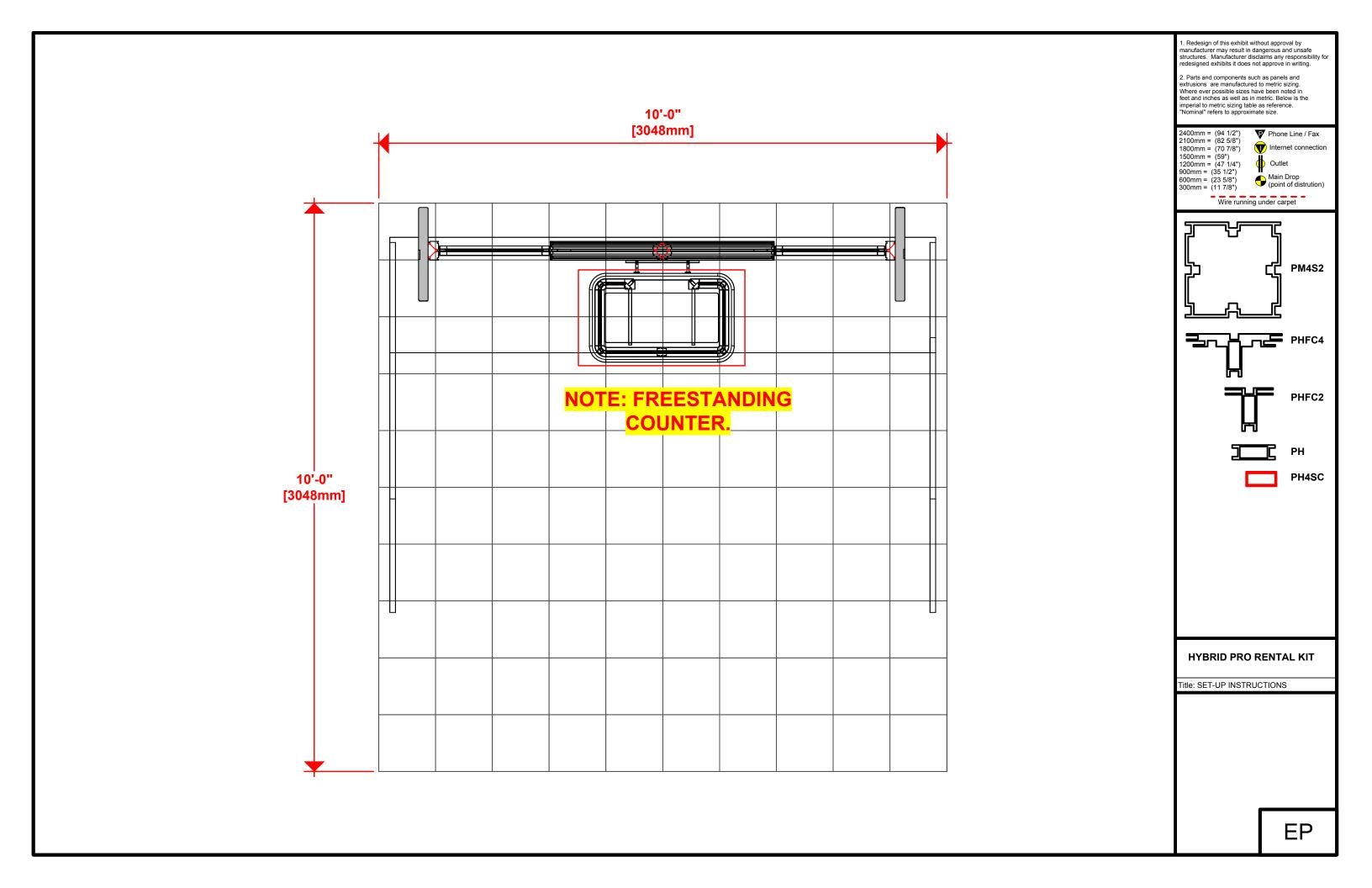


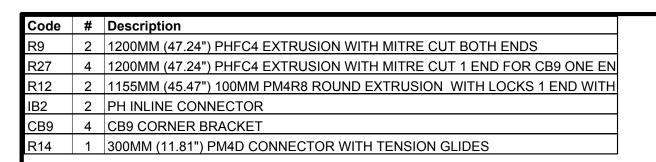
# **BOM**

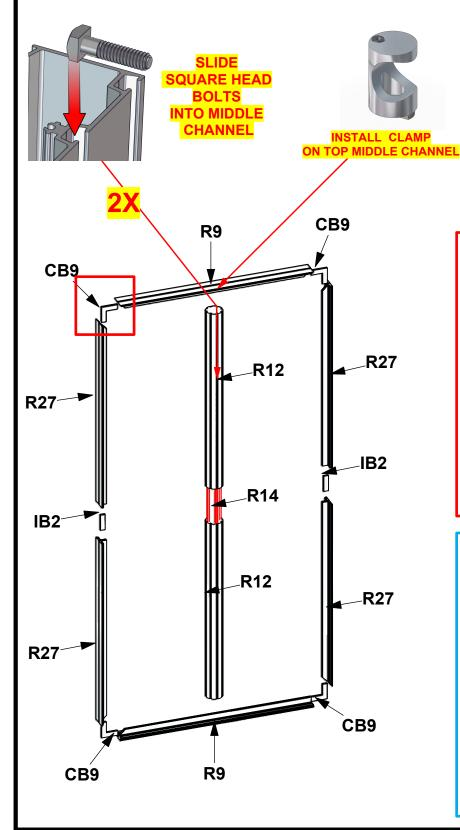
R-HP-K-07

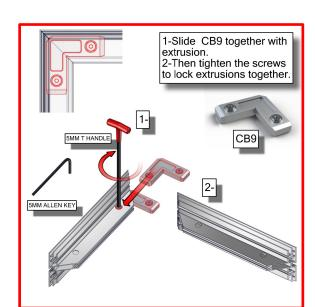


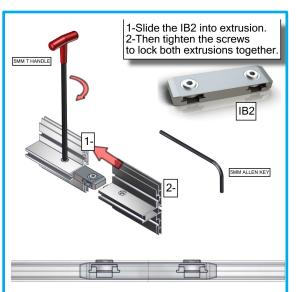





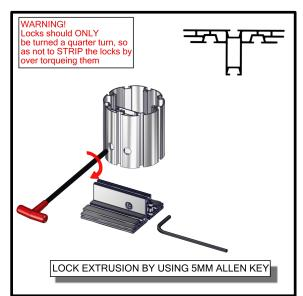


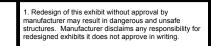












2. Parts and components such as panels and extrusions are manufactured to metric sizing. Where ever possible sizes have been noted in feet and inches as well as in metric. Below is the imperial to metric sizing table as reference. "Nominal" refers to approximate size.

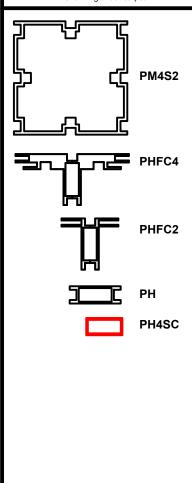
2400mm = (94 1/2")
2100mm = (82 5/8")
1800mm = (70 7/8")
1500mm = (59")
1200mm = (35 1/2")
600mm = (35 1/2")
600mm = (31 7/8")
300mm = (11 7/8")

W Phone Line / Fax

Unternet connection

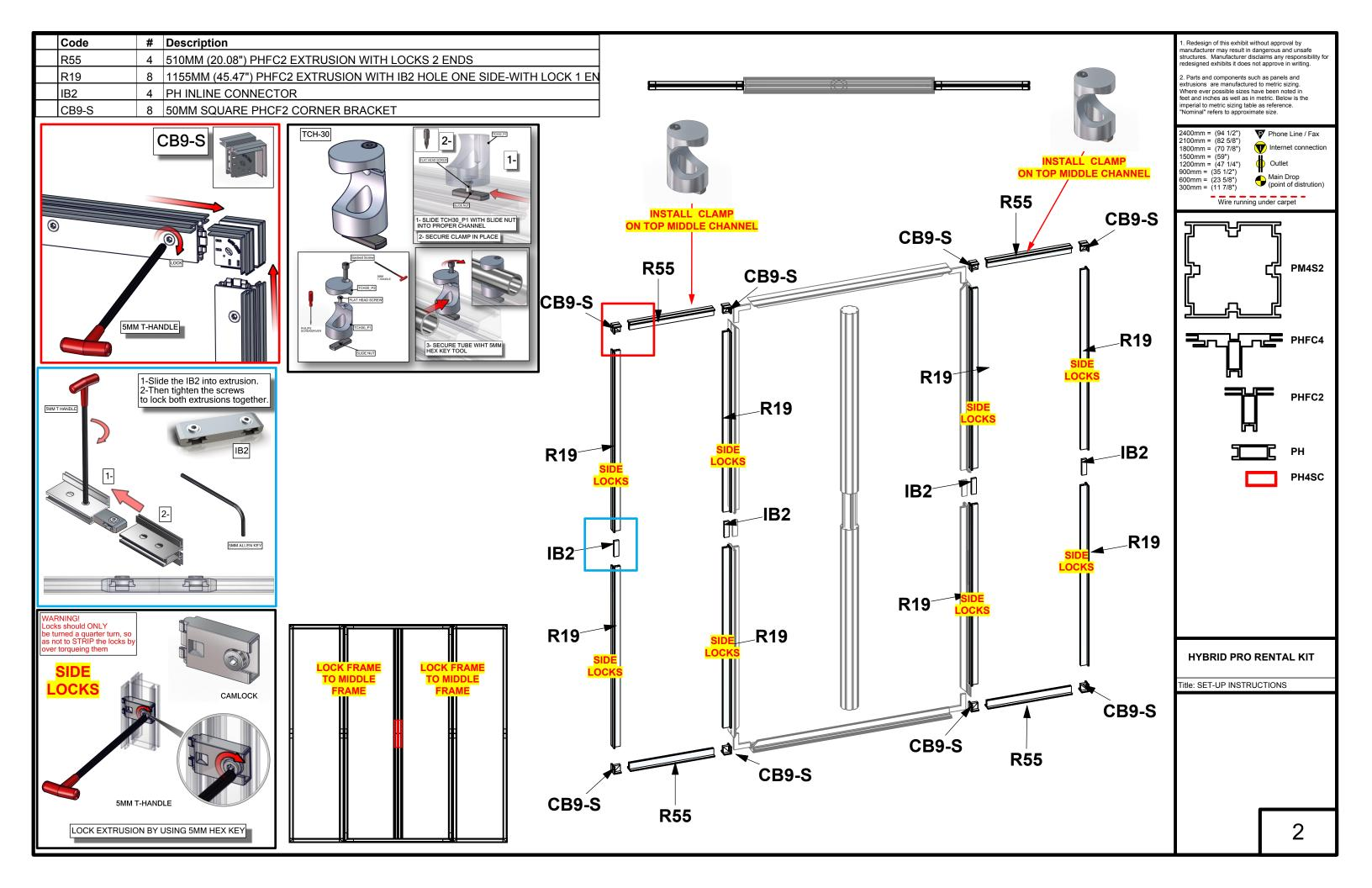
Main Drop
(point of distrution)

Wire running under carpet



HYBRID PRO RENTAL KIT

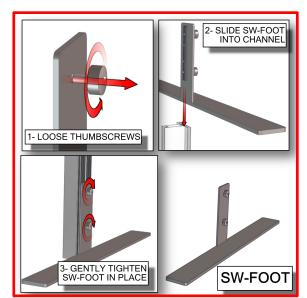
Title: SET-UP INSTRUCTIONS

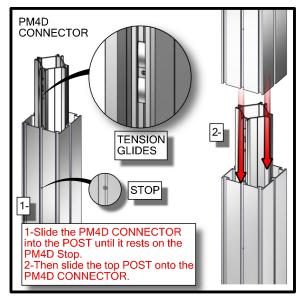


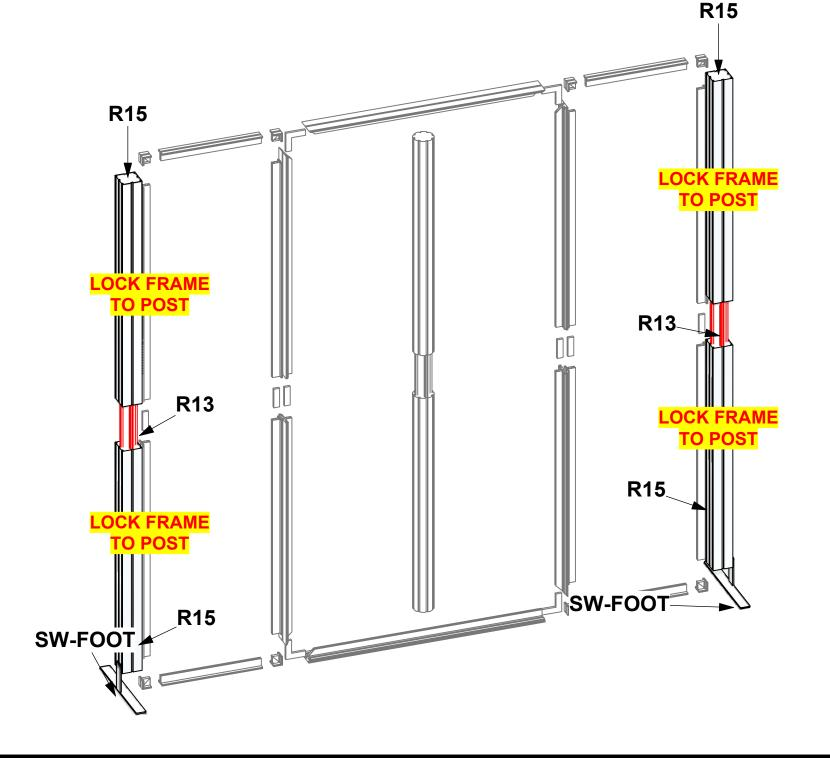
Code	#	Description
R15	4	1200MM (47.24") 100MM PM4S2 SQUARE EXTRUSION WITH PH2 STOP AT 600M
R13	2	600MM (23.62") PM4D CONNECTOR WITH TENSION GLIDES
SW-FOOT	2	SMARTWALL SUPPORT FOOT







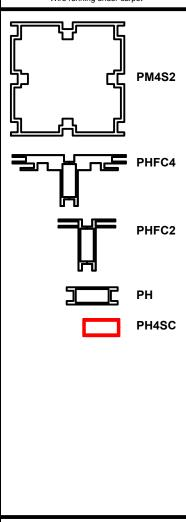




- Redesign of this exhibit without approval by manufacturer may result in dangerous and unsafe structures. Manufacturer disclaims any responsibility for redesigned exhibits it does not approve in writing.
- 2. Parts and components such as panels and extrusions are manufactured to metric sizing. Where ever possible sizes have been noted in feet and inches as well as in metric. Below is the imperial to metric sizing table as reference. "Nominal" refers to approximate size.

2400mm = (94 1/2") 2100mm = (82 5/8") 1800mm = (70 7/8") 1500mm = (59") 1200mm = (47 1/4") 900mm = (35 1/2") 600mm = (23 5/8") 300mm = (11 7/8")

Wire running under carpet



### HYBRID PRO RENTAL KIT

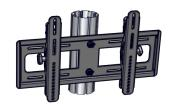
Title: SET-UP INSTRUCTIONS

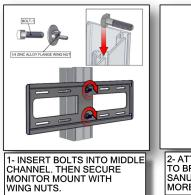
Code	#	Description	Ι
MM-MB	1	MEDIUM MONITOR BRACKET FOR MONITORS 15"-40"	
GRAPHIC B	1	94 1/2" (H) X 47 1/4" (W) SINGLE SIDED DYESUB GRAPHIC W/ FCE-2 (SEG) ON PERIMETER	]_
GRAPHIC A2	1	94 1/2" (H) X 23 5/8" (W) SINGLE SIDED DYESUB GRAPHIC W/ FCE-2 (SEG) ON PERIMETER	][
GRAPHIC A1	1	94 1/2" (H) X 23 5/8" (W) SINGLE SIDED DYESUB GRAPHIC W/ FCE-2 (SEG) ON PERIMETER	



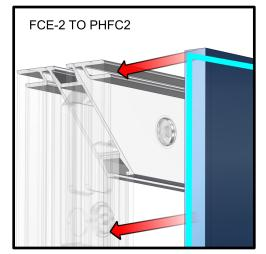


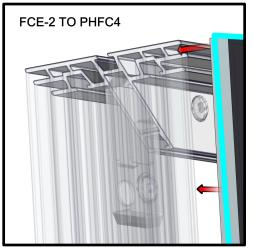


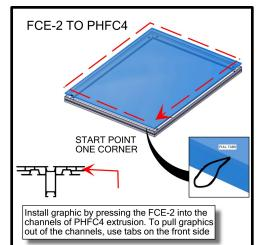


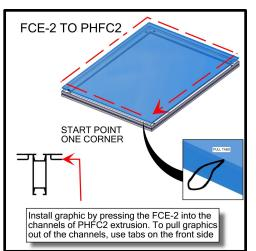


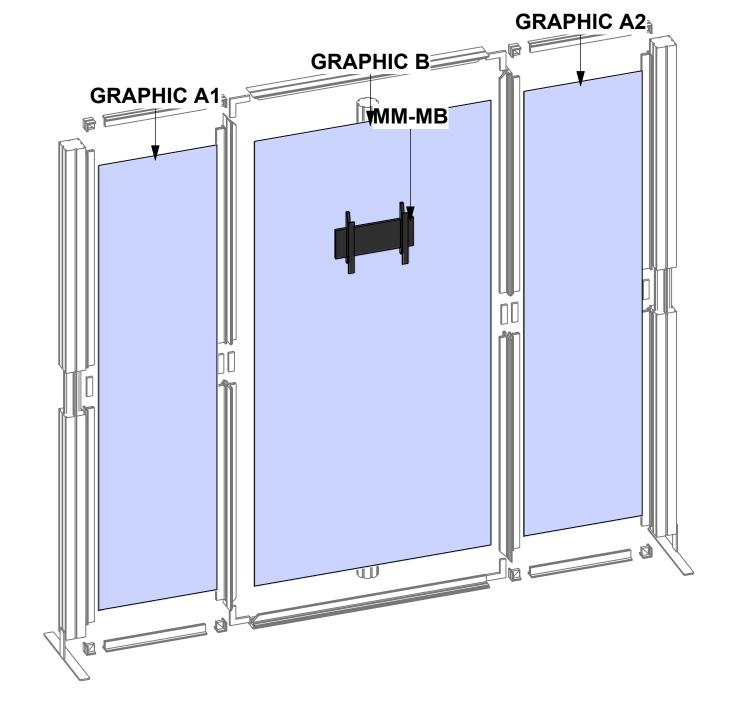












. Redesign of this exhibit without approval by manufacturer may result in dangerous and unsafe structures. Manufacturer disclaims any responsibility for redesigned exhibits it does not approve in writing.

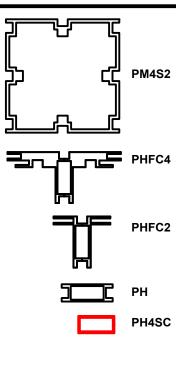
 Parts and components such as panels and extrusions are manufactured to metric sizing.

Where ever possible sizes have been noted in feet and inches as well as in metric. Below is the imperial to metric sizing table as reference. "Nominal" refers to approximate size.

Phone Line / Fax 2100mm = (82 5/8") 1800mm = (70 7/8") Internet connection 1500mm = (59") 1200mm = (47 1/4") 900mm = (35 1/2") 600mm = (23 5/8") 300mm = (11 7/8")

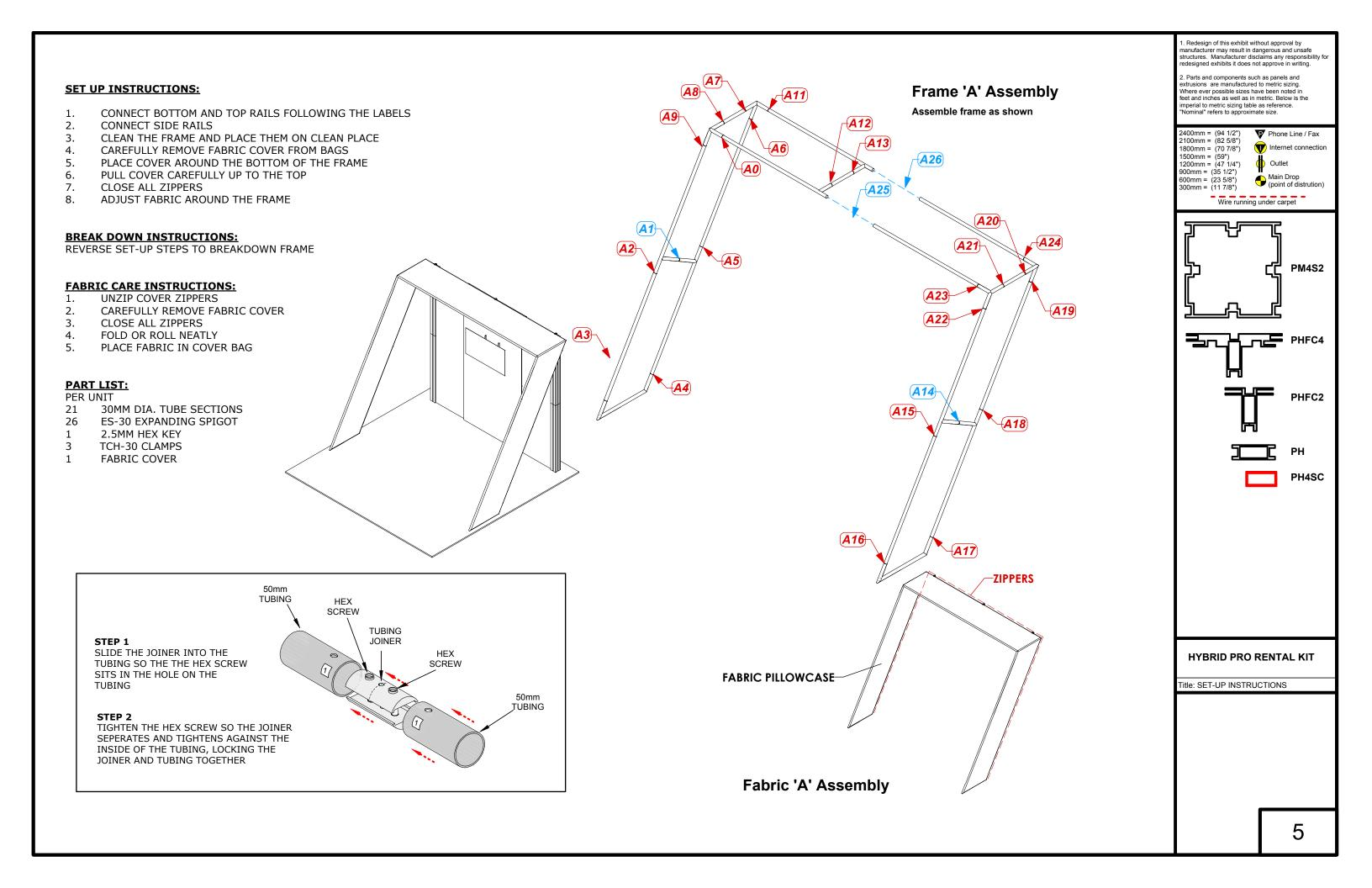
Outlet Main Drop (point of distrution)

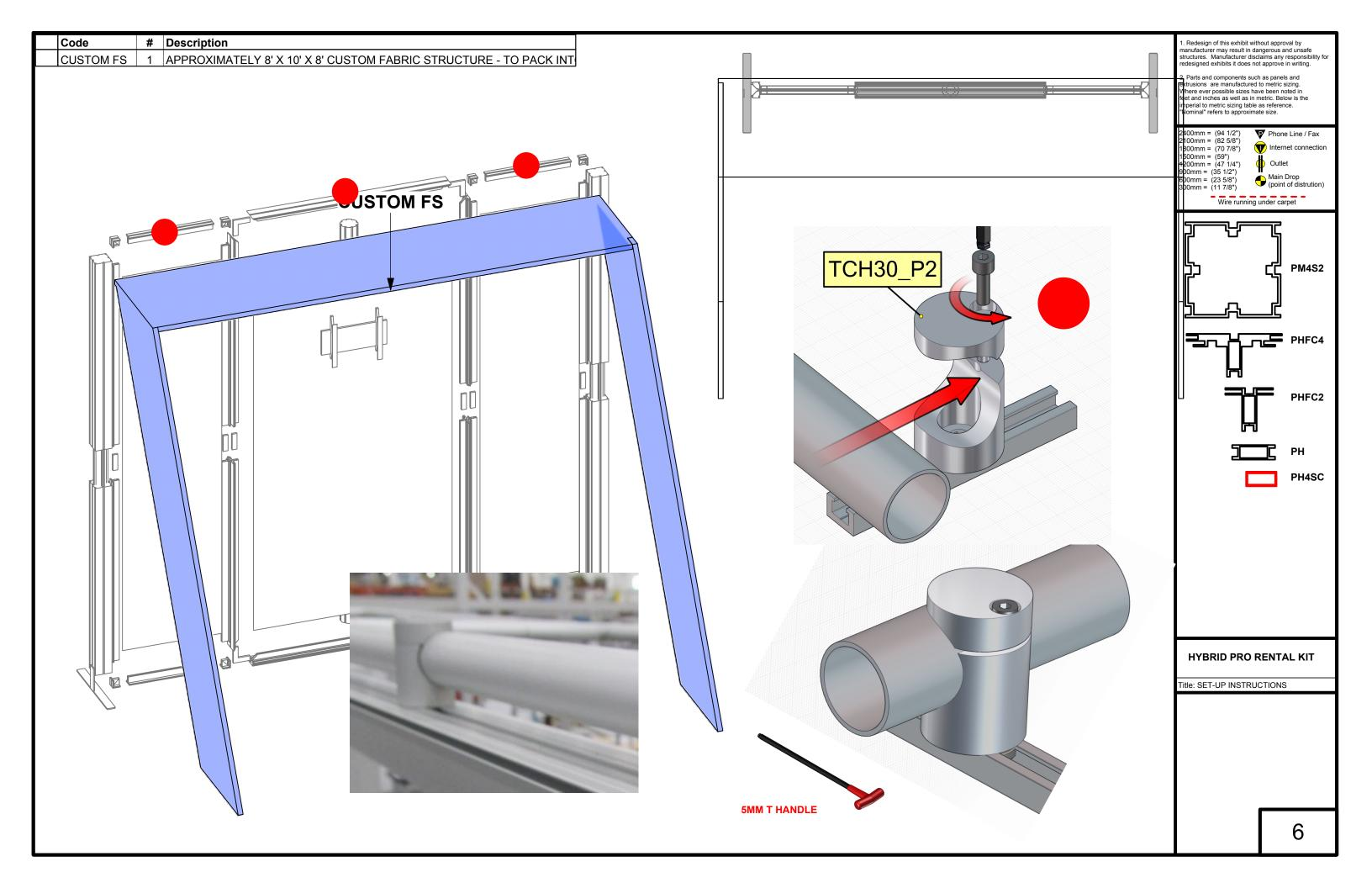
Wire running under carpet



**HYBRID PRO RENTAL KIT** 

Title: SET-UP INSTRUCTIONS






# PACKING INSTRUCTIONS



(1) MM-MB, (2) SW FOOT, (1) R14, (1) R12, (4) R55 HARDWARE BOX



(8) R15, (1) R12, (2) R13




(8) R19, (3) R27,(2) R9





(1) R27, HARDWARE ITEMS

## CASE # 1









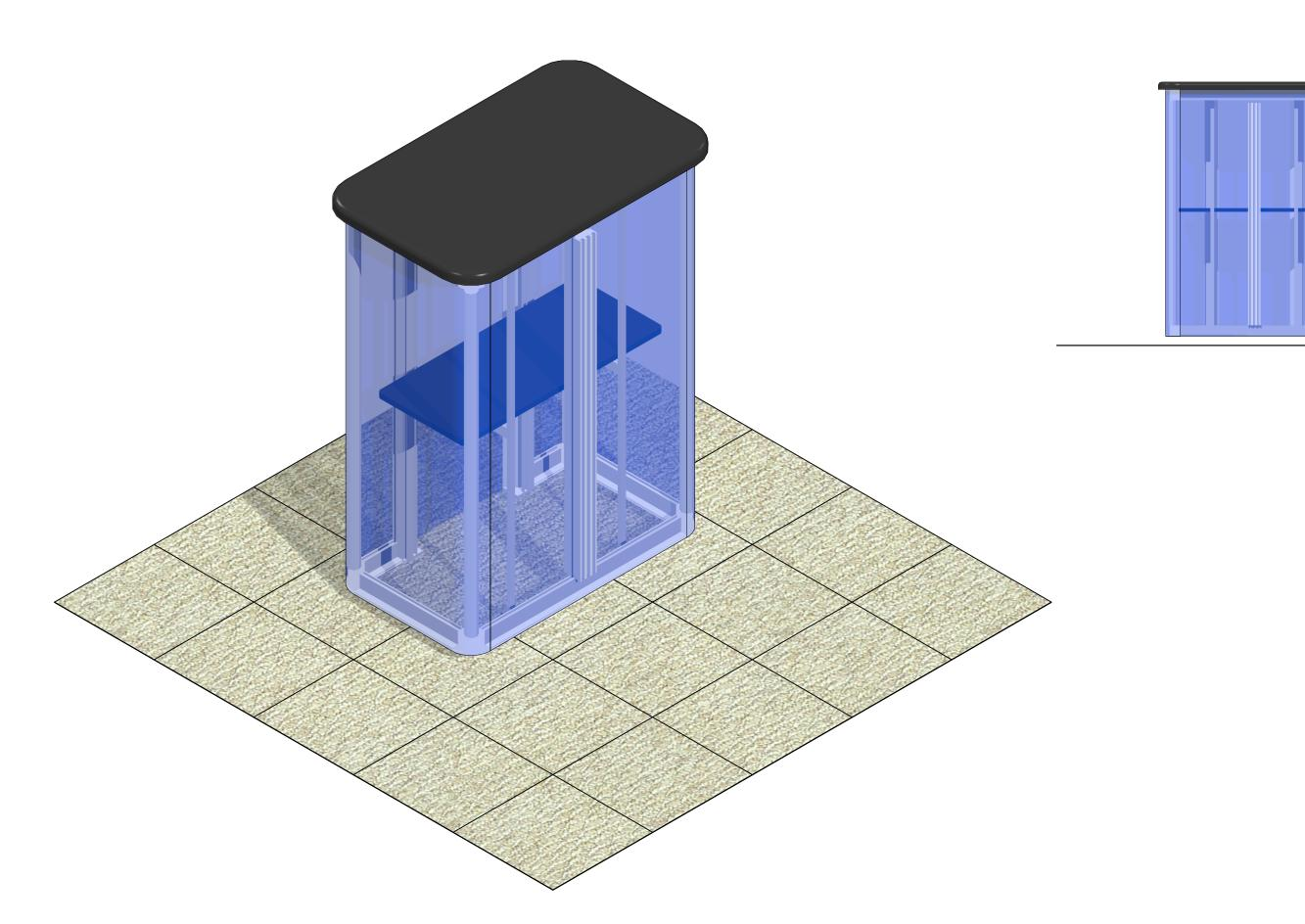
**FABRIC STRUCTURE** 



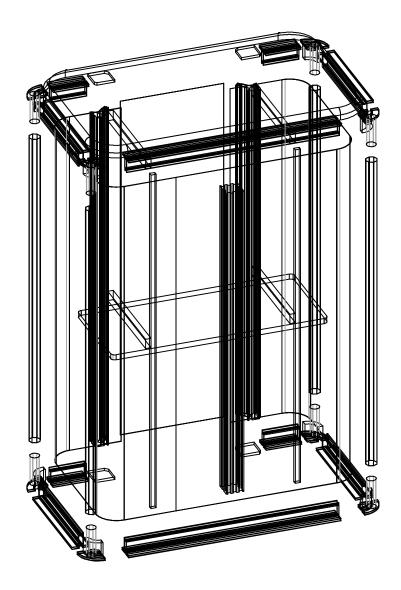





## R-VFC-04



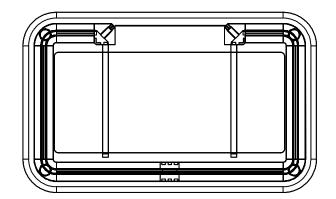
Code	#	Description
GRAPHIC	1	43 3/8" (H) X 15 1/2" (W) SINGLE SIDED DYESUB GRAPHIC W/ FCE-2 (SEG) ON PERIMETER
R6	4	300MM (11.81") PHFC2 EXTRUSION WITH LOCKS 2 ENDS
R5	4	100MM (3.94") PHFC2 EXTRUSION WITH LOCKS 2 ENDS
R109	4	910MM LENGTH 30mm (1.18 Inch) TUBE
R4	2	600MM (23.62") PHFC2 EXTRUSION WITH LOCKS 2 ENDS
VFC-04-CT	1	3' X 2' LAMINATE COUNTER TOP [ BLACK THERMAFORM ]
R3	2	986MM (38.82") PMFC2-90 EXTRUSION-WITH LOCKS BOTH ENDS
PMFC2-90 CAP	4	PMFC2 90 DEGREE EXTRUSION CAP
R2	4	288MM (11.34") PH1 EXTRUSION WITH LOCKS 2 ENDS
R1	1	910MM (35.82") 50MM PM2S SQUARE EXTRUSION WITH LOCKS 2 ENDS
VFC-04-CT-S	1	INTERNAL SHELF FOR VECTOR COUNTER VFC-04□
GRAPHIC	1	43 3/8" (H) X 77 1/4" (W) SINGLE SIDED DYESUB GRAPHIC W/ FCE-2 (SEG) ON PERIMETER
PE-1000	2	1000MM (39.37") PE EXTRUSION
CB10-R	8	50MM ROUND PHCF2 CORNER BRACKET

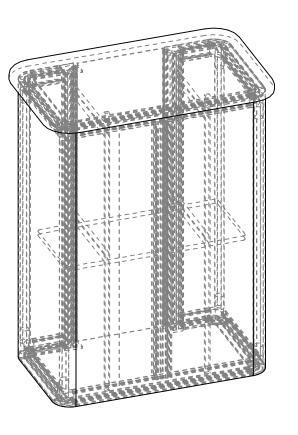


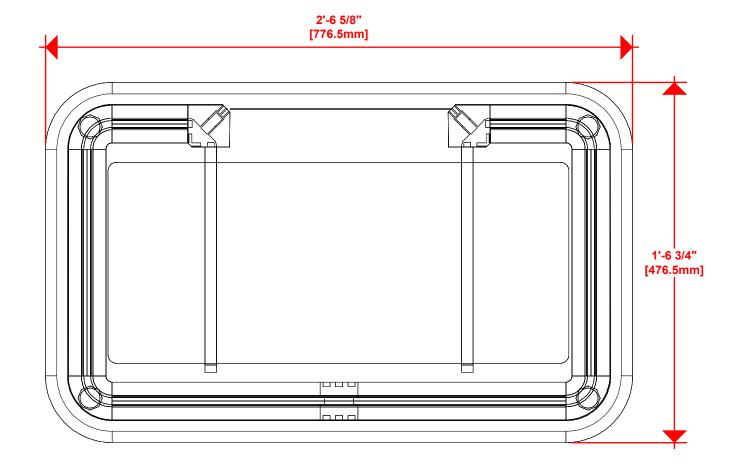


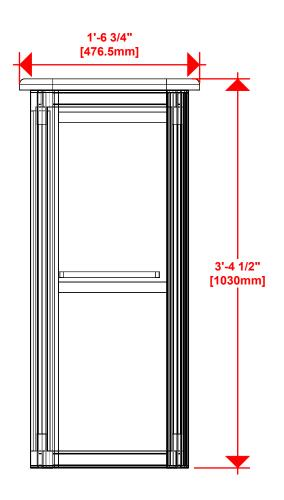
# **BOM**











- Redesign of this exhibit without approval by manufacturer may result in dangerous and unsafe structures. Manufacturer disclaims any responsibility for redesigned exhibits it does not approve in writing.
- Parts and components such as panels and extrusions are manufactured to metric sizing. Where ever possible sizes have been noted in feet and inches as well as in metric. Below is the imperial to metric sizing table as reference. "Nominal" refers to approximate size.

2400mm = (94 1/2")
2100mm = (82 5/8")
1800mm = (70 7/8")
1500mm = (59")
1200mm = (47 1/4")
900mm = (35 1/2")
600mm = (23 5/8")
300mm = (11 7/8")

Phone Line / Fax

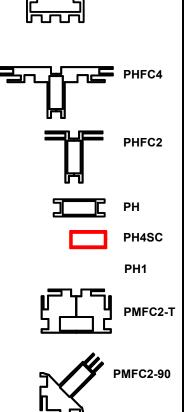
Internet connection
Outlet

Main Drop
(point of distrution)

Wire running under carpet



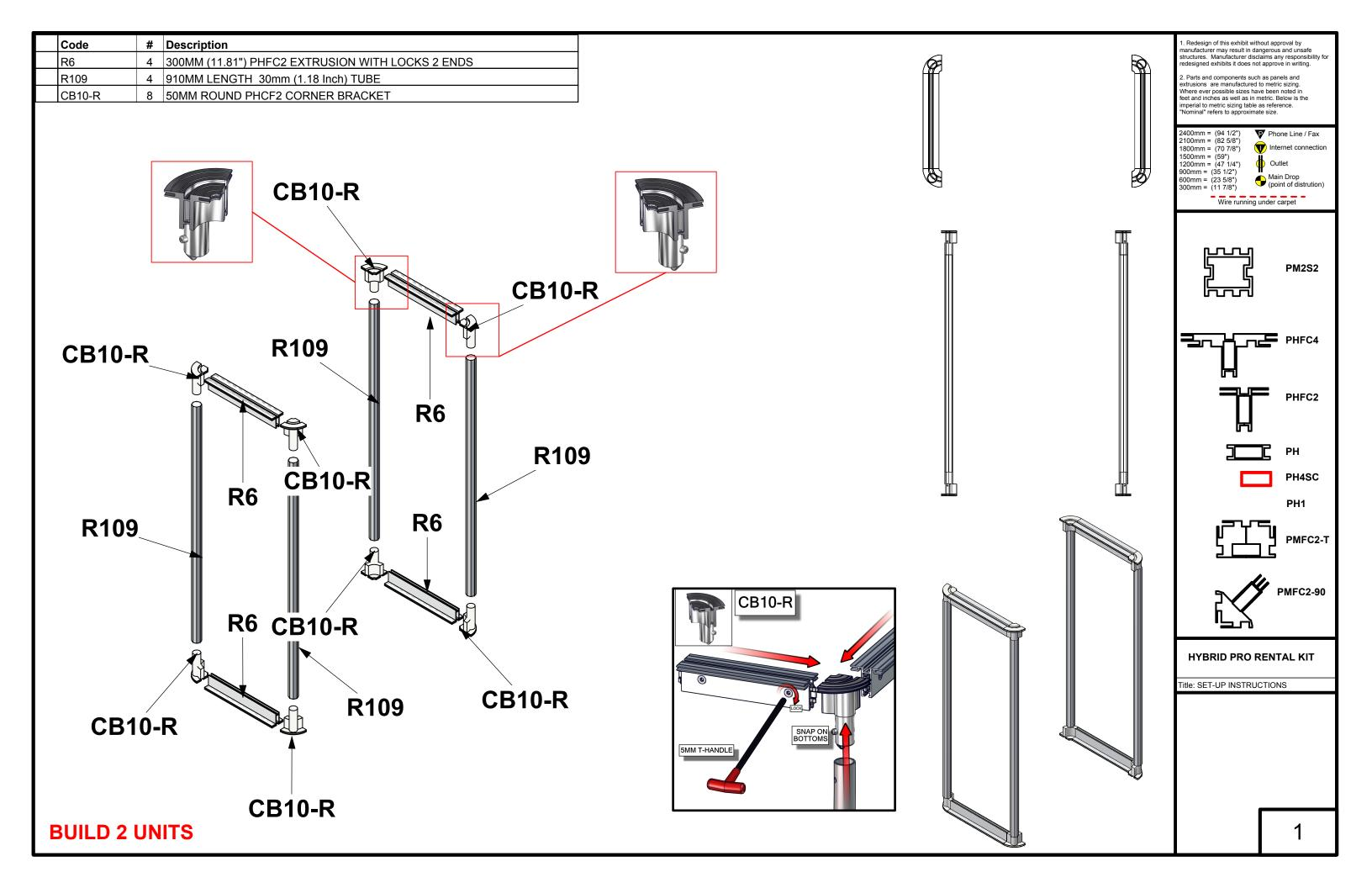
PM2S2



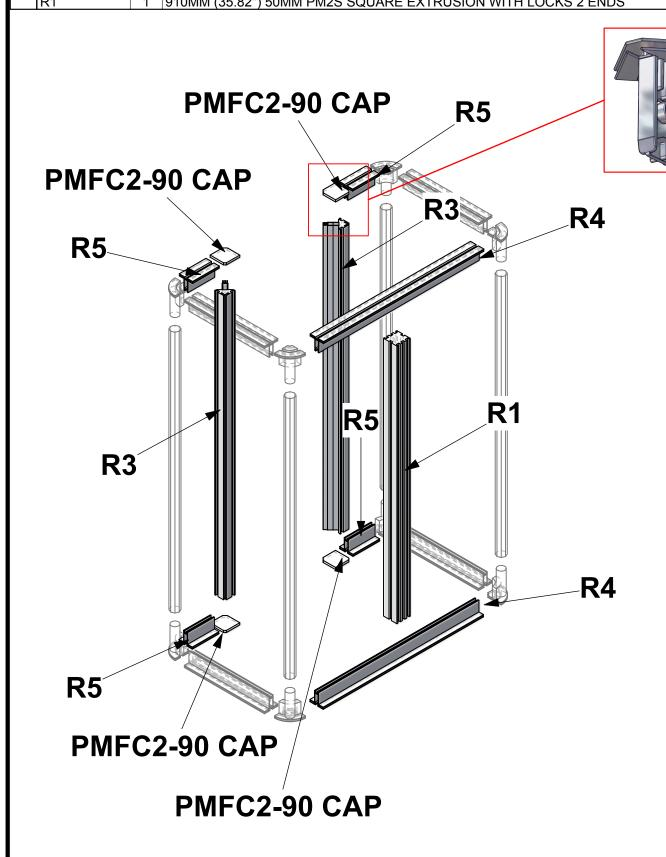
HYBRID PRO RENTAL KIT

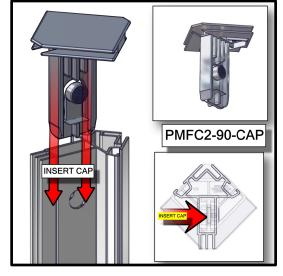
Title: SET-UP INSTRUCTIONS

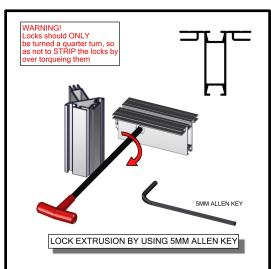
EP

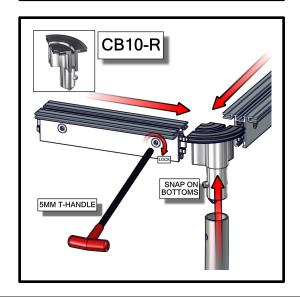


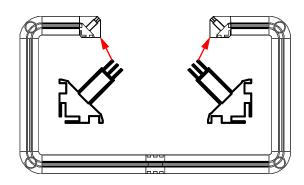
Code	#	Description
R5	4	100MM (3.94") PHFC2 EXTRUSION WITH LOCKS 2 ENDS
R4	2	600MM (23.62") PHFC2 EXTRUSION WITH LOCKS 2 ENDS
R3	2	986MM (38.82") PMFC2-90 EXTRUSION-WITH LOCKS BOTH ENDS
PMFC2-90 CAI	4	PMFC2 90 DEGREE EXTRUSION CAP
R1	1	910MM (35.82") 50MM PM2S SOLIARE EXTRUSION WITH LOCKS 2 ENDS

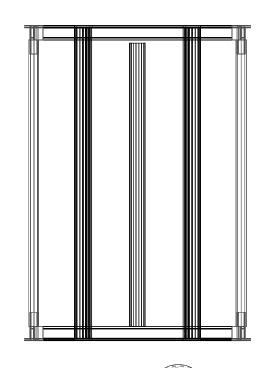


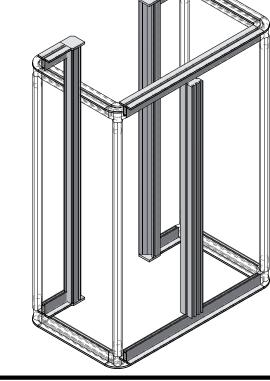












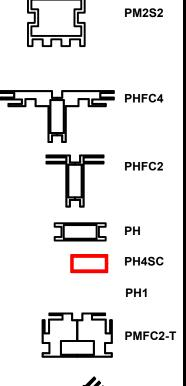
 Redesign of this exhibit without approval by manufacturer may result in dangerous and unsafe structures. Manufacturer discalims any responsibility for redesigned exhibits it does not approve in writing.

2. Parts and components such as panels and extrusions are manufactured to metric sizing. Where ever possible sizes have been noted in feet and inches as well as in metric. Below is the imperial to metric sizing table as reference. "Nominal" refers to approximate size.

2400mm = (94 1/2")
2100mm = (82 5/8")
1800mm = (70 7/8")
1500mm = (59")
1200mm = (47 1/4")
900mm = (35 1/2")
600mm = (23 5/8")
300mm = (11 7/8")

Phone Line / Fax
Internet connection
Outlet
Main Drop
(point of distrution)

Wire running under carpet



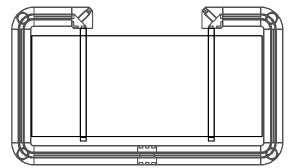
**HYBRID PRO RENTAL KIT** 

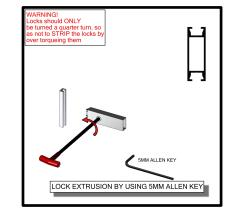
Title: SET-UP INSTRUCTIONS

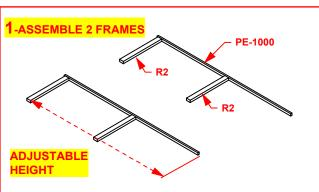
2

PMFC2-90

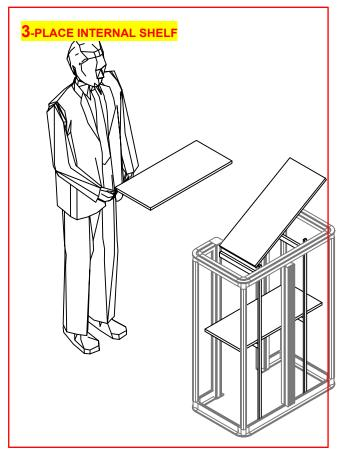
Code	#	Description
R2	4	288MM (11.34") PH1 EXTRUSION WITH LOCKS 2 ENDS
VFC-04-CT-S	1	INTERNAL SHELF FOR VECTOR COUNTER VFC-04
PE-1000	2	1000MM (39.37") PE EXTRUSION

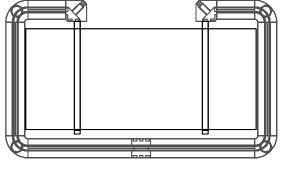


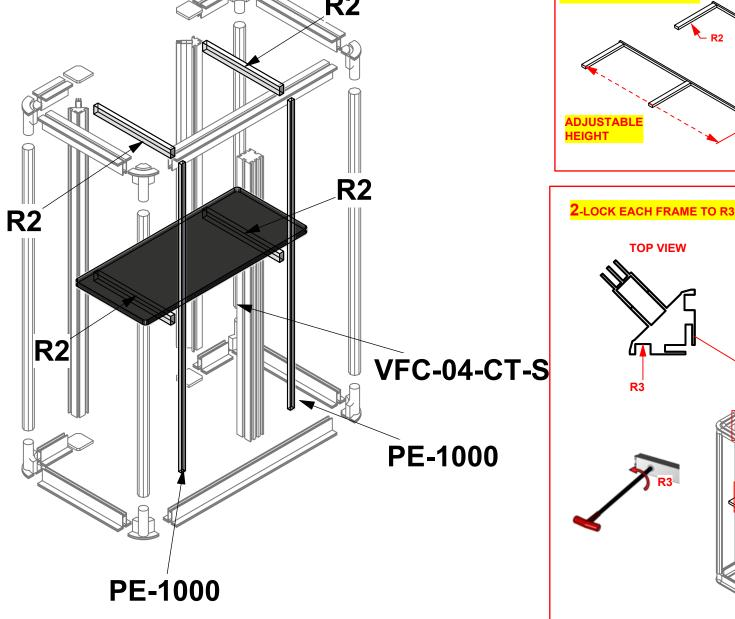


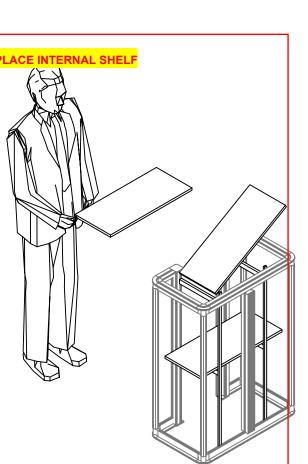



**TOP VIEW** 

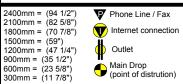




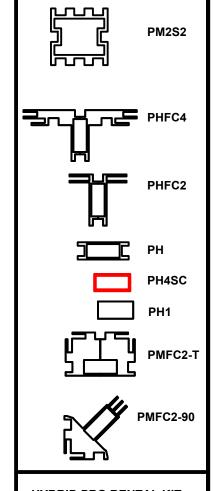








Wire running under carpet

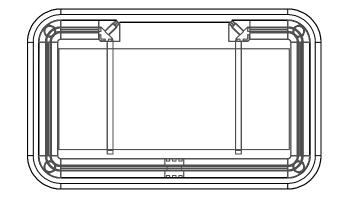


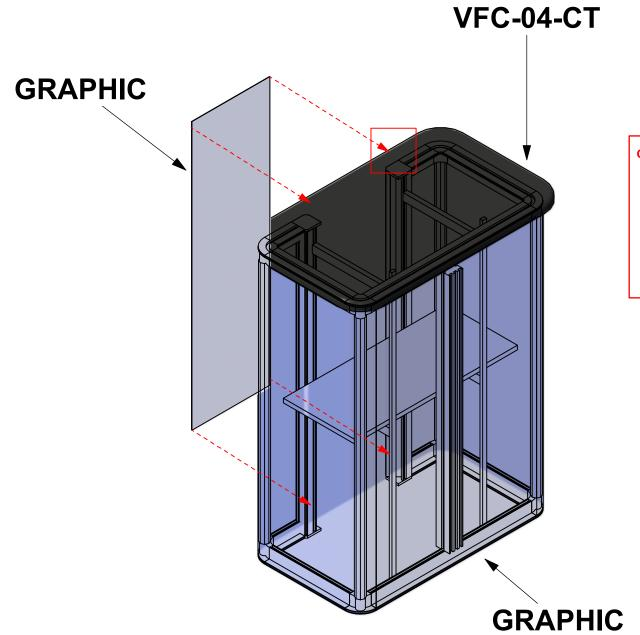
**HYBRID PRO RENTAL KIT** 

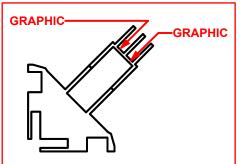
3

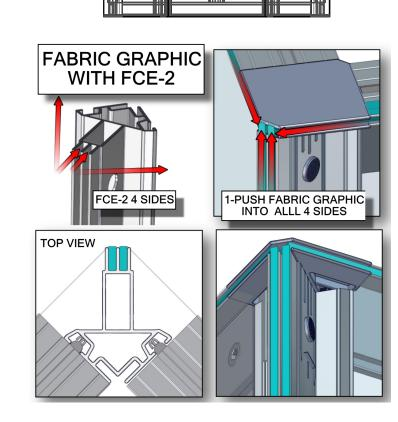
Title: SET-UP INSTRUCTIONS

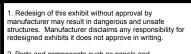
Code	#	Description
GRAPHIC	1	43 3/8" (H) X 15 1/2" (W) SINGLE SIDED DYESUB GRAPHIC W/ FCE-2 (SEG) ON PE
VFC-04-CT	1	3' X 2' LAMINATE COUNTER TOP [ BLACK THERMAFORM ]
GRAPHIC	1	43 3/8" (H) X 77 1/4" (W) SINGLE SIDED DYESUB GRAPHIC W/ FCE-2 (SEG) ON PE



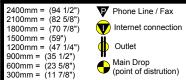








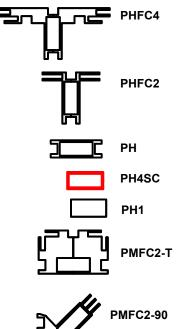
Parts and components such as panels and extrusions are manufactured to metric sizing. Where ever possible sizes have been noted in feet and inches as well as in metric. Below is the imperial to metric sizing table as reference. "Nominal" refers to approximate size.



## Wire running under carpet




PM2S2



#### **HYBRID PRO RENTAL KIT**

Title: SET-UP INSTRUCTIONS

# PACKING INSTRUCTIONS









(8) CB10-R, 5MM T HANDLE

HARDWARE ITEMS

(1) VFC-04-CT-S



EMPTY BOX (FILLER), (4) R6, (4) R5, (4) R109, (2) R4, (2) R3, (1) R1

(1) VFC-04-CT (2) PE-1000, (4) R2

## CASE # 1



