Hybrid Pro Modular Kit 20

HP-K-20

Hybrid Pro™ Modular exhibits and counters are a perfect solution for the serious exhibitor. Exhibits feature heavy-duty aluminum extrusion frames and push-fit fabric graphics. Count on making an unforgetable impact with Hybrid Pro Modular exhibit kits, counters, and accessories.



We are continually improving and modifying our product range and reserve the right to vary the specifications without prior notice. All dimensions and weights quoted are approximate and we accept no responsibility for variance. E&OE. See Graphic Templates for graphic bleed specifications.

features and benefits:

- Stands approximately 14' tall and features a 12'd x 4'h circular ring structure, laminated wood structures and fabric graphic walls
- Single-sided dye-sublimated push-fit fabric graphics with Velcro on perimeter
- Four internally facing shelving areas feature three 24" x 24" shelves each
- Kit includes laminate walls, ten fabric graphic panels, one pillowcase fabric graphic, two large monitor mounts, two large monitor mount, 12 shelves, one molded OCE case, two woodcrates and one NCRATE
- Lifetime hardware warranty against manufacturer defects

dimensions:

Hardware

Assembled unit (including ring structure): 212 875"w x 167 375"h x 212 375"d

Buttress walls 118.125"h

Four white laminate walls: 48"w x 118"h x 12" thick

*white laminate platforms 48" x 48" hold 4 fabric graphic walls

Shelves: 24"w x 24"d

Shipping

Shipping dimensions - ships in 4 cases: 2 WOODCRATE cases: 101"l x 49"h x 59"d 2565.4mm(l) x 1244.6mm(h) x 1498.6mm(d)

1 NCRATE: 59"l x 48"h x 57"d 1498.6mm(l) x 1219.2mm(h) x 1447.8mm(d)

1 OCE case: 40"l up to 66"l x 18"w x 18"h 1016mm up to 1676.4mm(l) x 457.2mm(w) x 457.2mm(h)

Approximate shipping weight (entire kit): 2437 lbs / 1105.4 kgs

Graphic

Total visual area: RNG-1204

Outside: 452.4"w x 48"h Inside: 445"w x 48"h

Panels A1, A2, B1, B2, C1, C2, D1 & D2: 39.25"w x 94.375"h

Panels E1 & E2: 55.11"w x 165.35"h Side Panels: 165.35"w x 11.81"h Bottom Ceiling: 165.35"w x 47.25"h

Please be sure to include a 2" bleed around the perimeter.

Refer to related graphic templates for more information

Visit:

www.exhibitors-handbook.com/ graphic-templates

additional information:

Fabric material: Dye-sublimated fabric

Shelf color options:









black m

mahogany natura

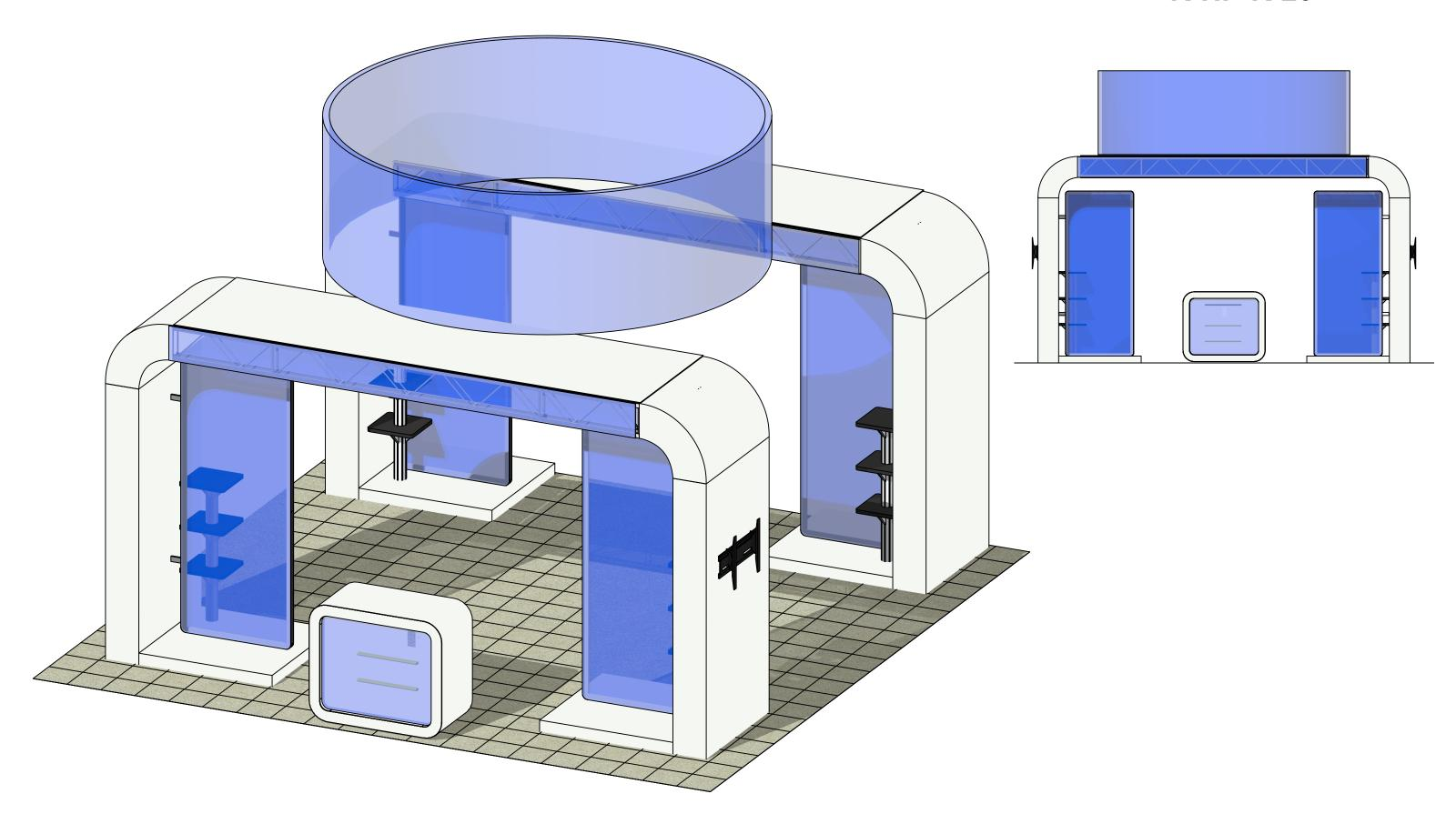
Large monitor bracket holds 32-70" LCD, maximum weight: 150 lbs / 68.04 kgs

Max shelf weight (each): 5 lbs / 2.28 kgs

Center ring structure will require rigging of center structure to ceiling

*Flooring and center counter REC-42 not included


R-HP-K-20




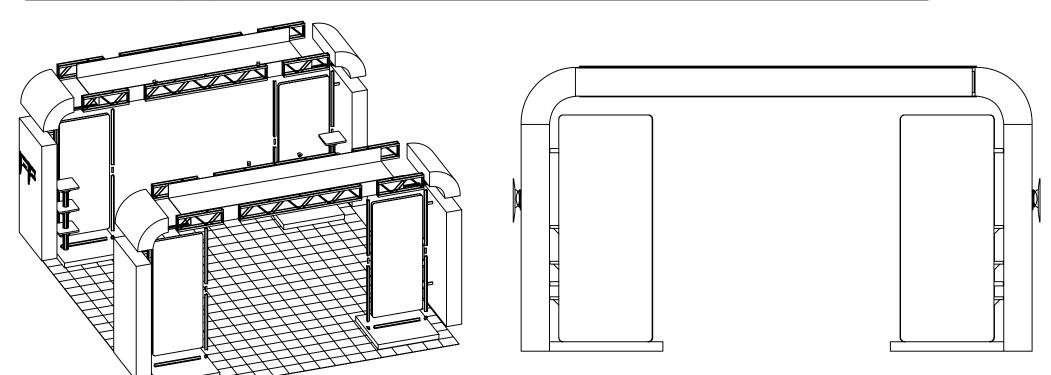
Code	#	Description
R16	4	900MM (35.43") PHFC2 EXTRUSION WITH LOCKS 2 ENDS
IB2	8	PH INLINE CONNECTOR
CB9-R	16	50MM ROUND PHCF2 CORNER BRACKET
R28	16	1155MM (45.47") PHFC2 EXTRUSION WITH IB2 HOLE ONE SIDE-WITH LOCK 1 END
R94	4	900MM (35.43") PHFC2 EXTRUSION WITH LOCKS 2 ENDS WITH SIDE CAM LOCKS
GRAPHIC B2	1	94 1/2" (H) X 39 3/8" (W) SINGLE SIDED DYESUB GRAPHIC W/ FCE-2 (SEG) ON PERIMETER
GRAPHIC B1	1	94 1/2" (H) X 39 3/8" (W) SINGLE SIDED DYESUB GRAPHIC W/ FCE-2 (SEG) ON PERIMETER
R100	2	2400MM X 1200MM X 300MM CUSTOM WOOD PANELS W/ MONITOR MOUNTS 66" ON CENTER ON OUTSIDE
R97	8	900MM (3FT NOMINAL) MILL FINISH BOLD TRUSS
R98	4	2400MM (8FT NOMINAL) MILL FINISH BOLD TRUSS
R102	4	1200MM X 1200MM X 100MM CUSTOM WOOD PANELS W/ TEE NUTS FOR SMARTWALL FRAME TO BOLT TO
GRAPHIC A2	1	94 1/2" (H) X 39 3/8" (W) SINGLE SIDED DYESUB GRAPHIC W/ FCE-2 (SEG) ON PERIMETER
GRAPHIC A1	1	94 1/2" (H) X 39 3/8" (W) SINGLE SIDED DYESUB GRAPHIC W/ FCE-2 (SEG) ON PERIMETER
R99	2	2400MM X 1200MM X 300MM CUSTOM WOOD PANELS
GRAPHIC C1	1	94 1/2" (H) X 39 3/8" (W) SINGLE SIDED DYESUB GRAPHIC W/ FCE-2 (SEG) ON PERIMETER
GRAPHIC C2	1	94 1/2" (H) X 39 3/8" (W) SINGLE SIDED DYESUB GRAPHIC W/ FCE-2 (SEG) ON PERIMETER
GRAPHIC D1	1	94 1/2" (H) X 39 3/8" (W) SINGLE SIDED DYESUB GRAPHIC W/ FCE-2 (SEG) ON PERIMETER
GRAPHIC D2	1	94 1/2" (H) X 39 3/8" (W) SINGLE SIDED DYESUB GRAPHIC W/ FCE-2 (SEG) ON PERIMETER
R101	4	1200MM X 600MM X 600MM CURVED WOOD PANELS
LM-MB	2	LARGE MONITOR MOUNTING BRACKET FOR MONITORS 30-63
CT-22L	4	406MM X 406MM X 30MM LAMINATE COUNTER TOP W/PEs ON BOTTOM
R95	4	1200MM (47.24") 100MM PM4R8 SILVER "8" CHANNEL ROUND EXTRUSION WITH THREADED INSERT ONE END
CT-22L	8	406MM X 406MM X 30MM LAMINATE COUNTER TOP W/PES ON BOTTOM AND THROUGH HOLE FOR PM4R8 EX
R96	48	170MM (6.69") PH GUSSET EXTRUSION MITER CUT BOTH ENDS WITH 45 DEGREE LOCKS 2 ENDS
GRAPHIC F1	1	55 1/8" (H) X 165 3/8" (W) SINGLE SIDED DYESUB GRAPHIC W/ VELCRO ON BACK PERIMETER. GRAPHIC WRAF
GRAPHIC F2	1	55 1/8" (H) X 165 3/8" (W) SINGLE SIDED DYESUB GRAPHIC W/ VELCRO ON BACK PERIMETER. GRAPHIC WRAF
R63	8	100MM PH WITH LOCKS BOTH ENDS
LINER	2	47 1/4" X 165 3/8" UNPRINTED LINER W/ VELCRO ON BACK PERIMETER. GRAPHIC WRAPS

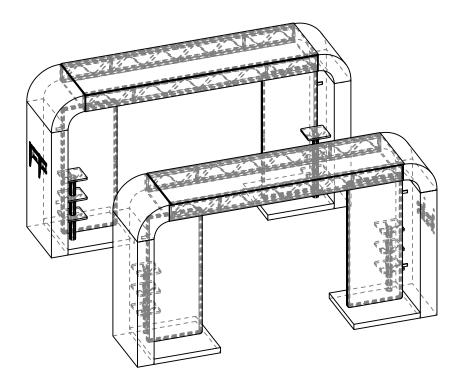
BOM

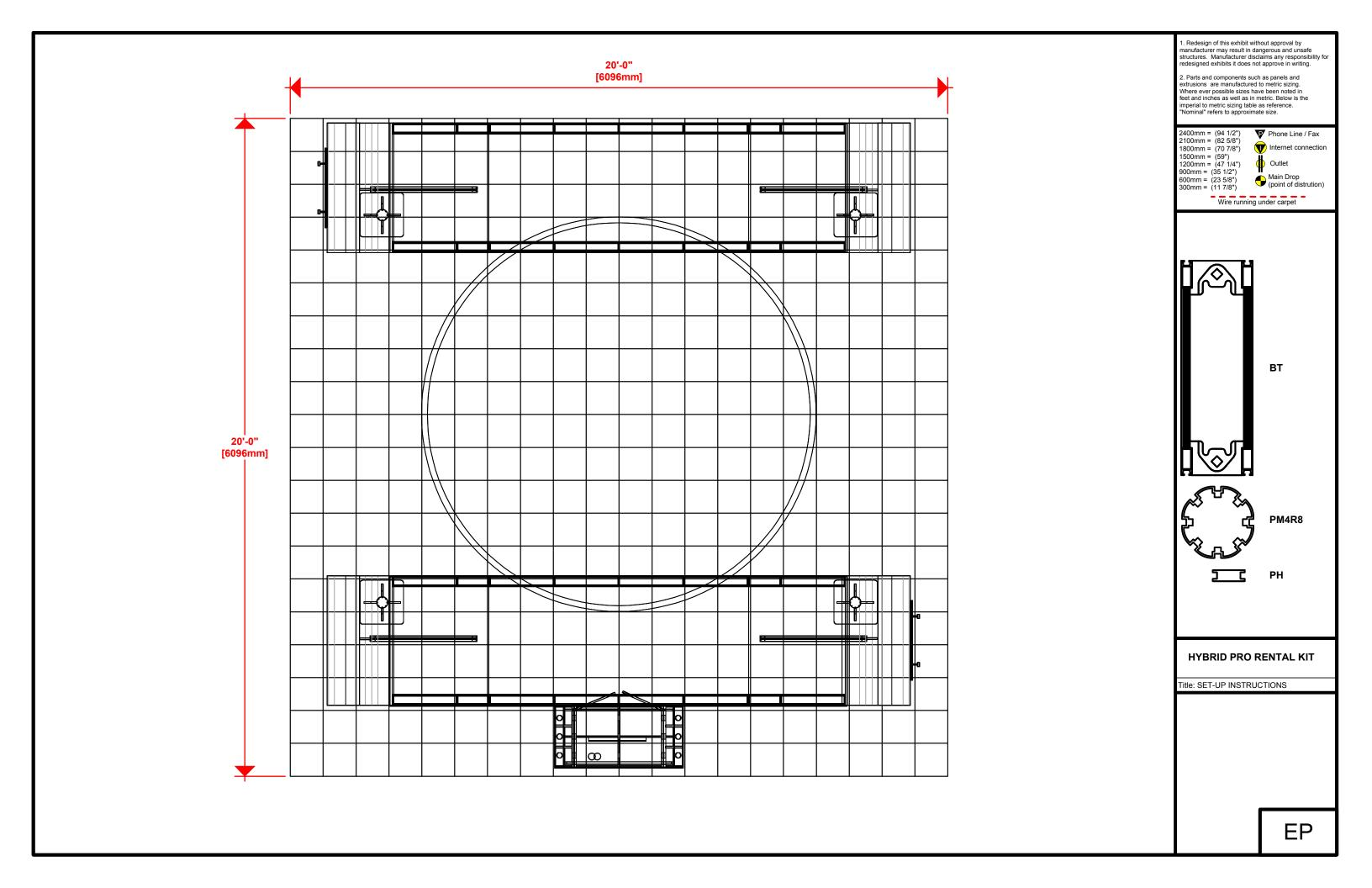
R-HP-K-20











RNG1204

SET UP INSTRUCTIONS:

- CONNECT BOTTOM AND TOP TUBES FOLLOWING THE LABELS
- 2. CONNECT SIDE TUBES
- 3. CLEAN THE FRAME AND PLACE THEM ON CLEAN PLACE 4. CAREFULLY REMOVE FABRIC COVER FROM BAG
- 5. PLACE COVER AROUND THE BOTTOM OF THE FRAME 6. PULL COVER CAREFULLY UP TO THE TOP
- 7. CLOSE ALL ZIPPERS
- 8. ADJUST FABRIC AROUND THE FRAME
- 9. CONNECT CABLE HARNESS TO THE EYEBOLTS
- 10. COMPLETELY TIGHTEN THREADED CONNECTORS

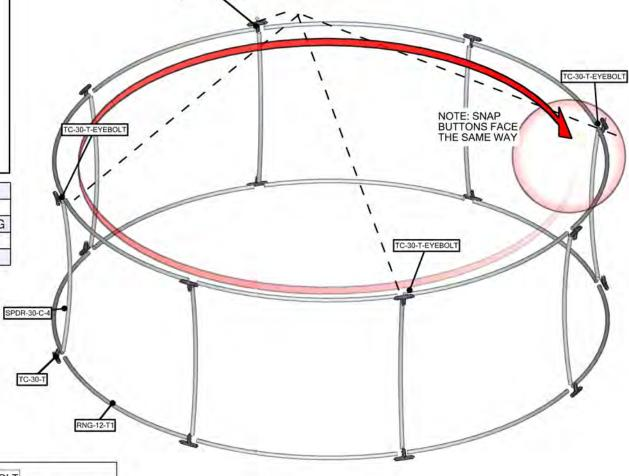
BREAK DOWN INSTRUCTIONS: REVERSE SET-UP STEPS TO BREAKDOWN FRAME

FABRIC CARE INSTRUCTIONS:

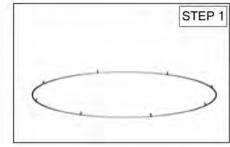
- 1. UNZIP COVER ZIPPERS
- 2. CAREFULLY REMOVE FABRIC COVER
- 3. CLOSE ALL ZIPPERS
- 4. FOLD OR ROLL NEATLY
- 5. PLACE FABRIC IN COVER BAG

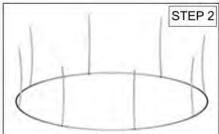
QTY	CODE	DESCRIPTION
8	SPDR-30-C-4	30MM CURVED SPREADER FOR
16	RNG-12-T1	30MM TUBE FOR 12' DIAMETER RING
12	TC-30-T	T JUNCTION FOR 30MM TUBING
4	TC-30-T-EYEBOLT	T JUNCTION FOR 30MM TUBING

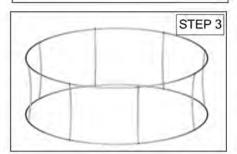
TOTAL WEIGHT:52.3 (lbs) MAX SIZE:55.1 (in) HARDWARE:28.6(lbs) GRAPHIC:20.9 (lbs)

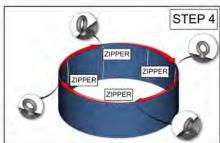



TC-30-T-EYEBOLT



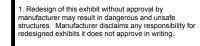






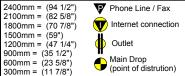


Set-up Video

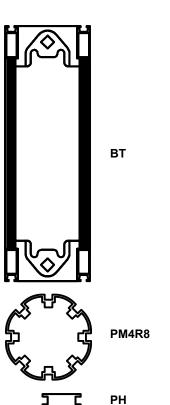


2. Parts and components such as panels and extrusions are manufactured to metric sizing.

Where ever possible sizes have been noted in feet and inches as well as in metric. Below is the imperial to metric sizing table as reference. "Nominal" refers to approximate size.




Wire running under carpet



HYBRID PRO RENTAL KIT

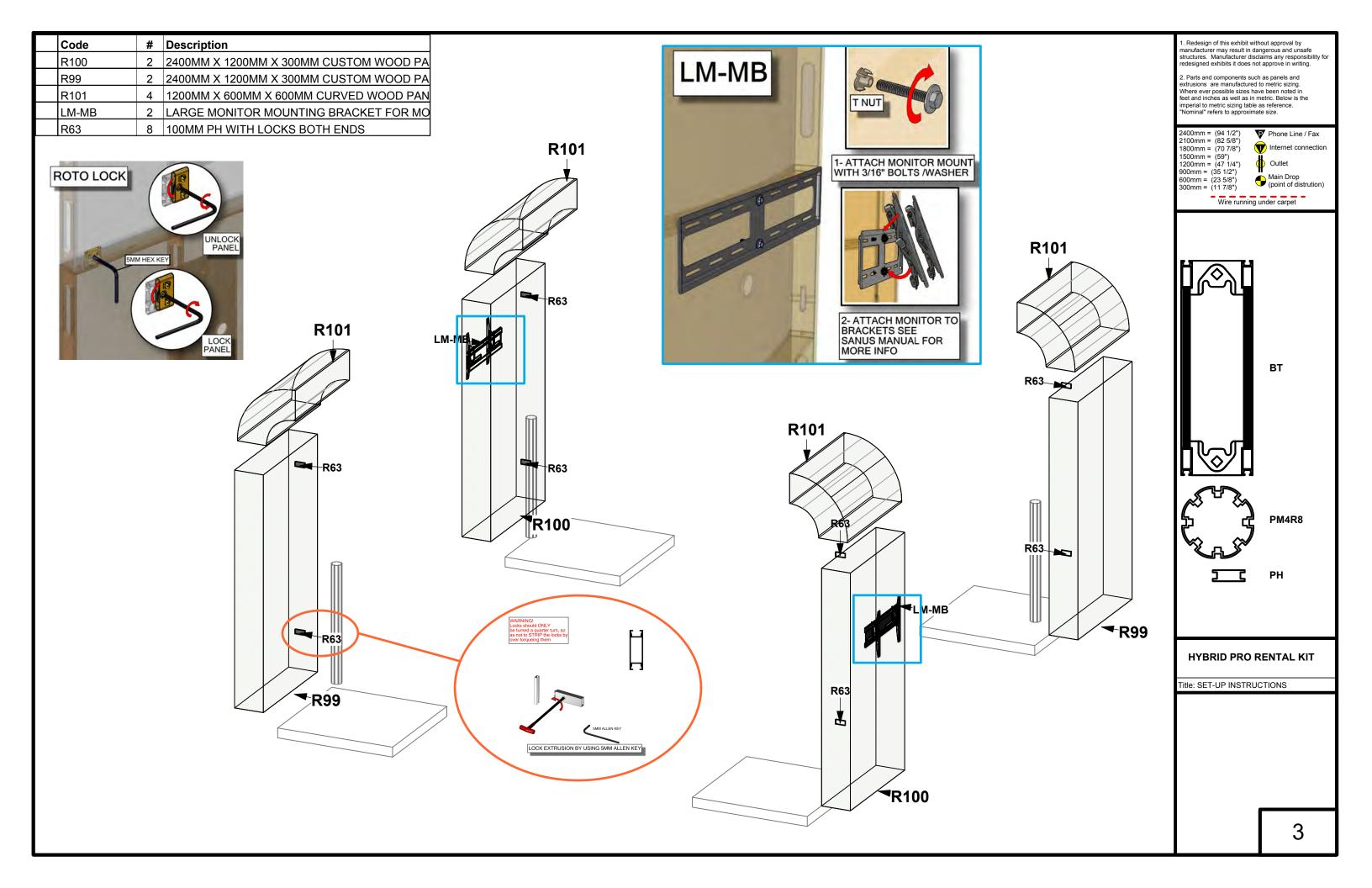
Title: SET-UP INSTRUCTIONS

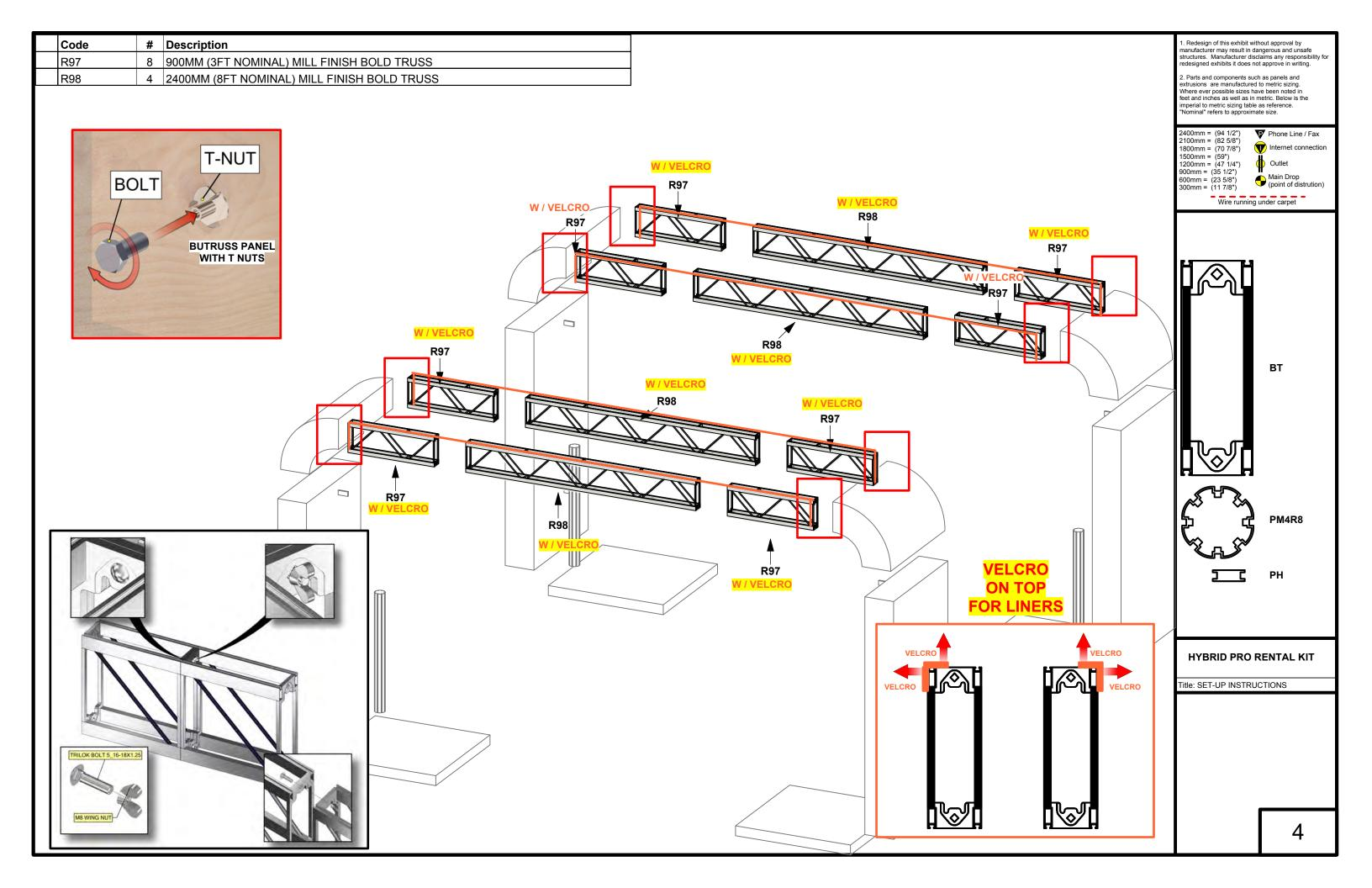


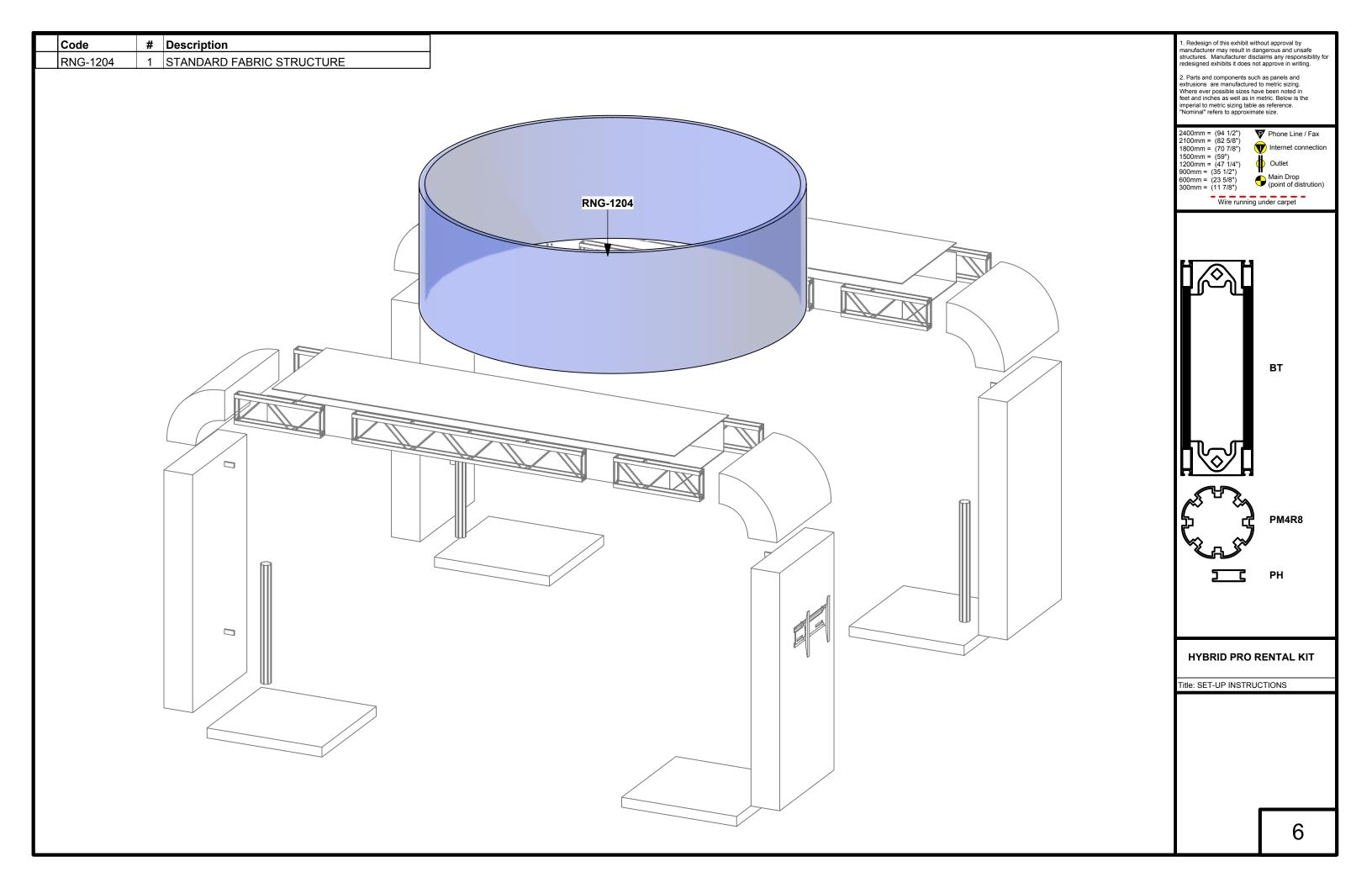


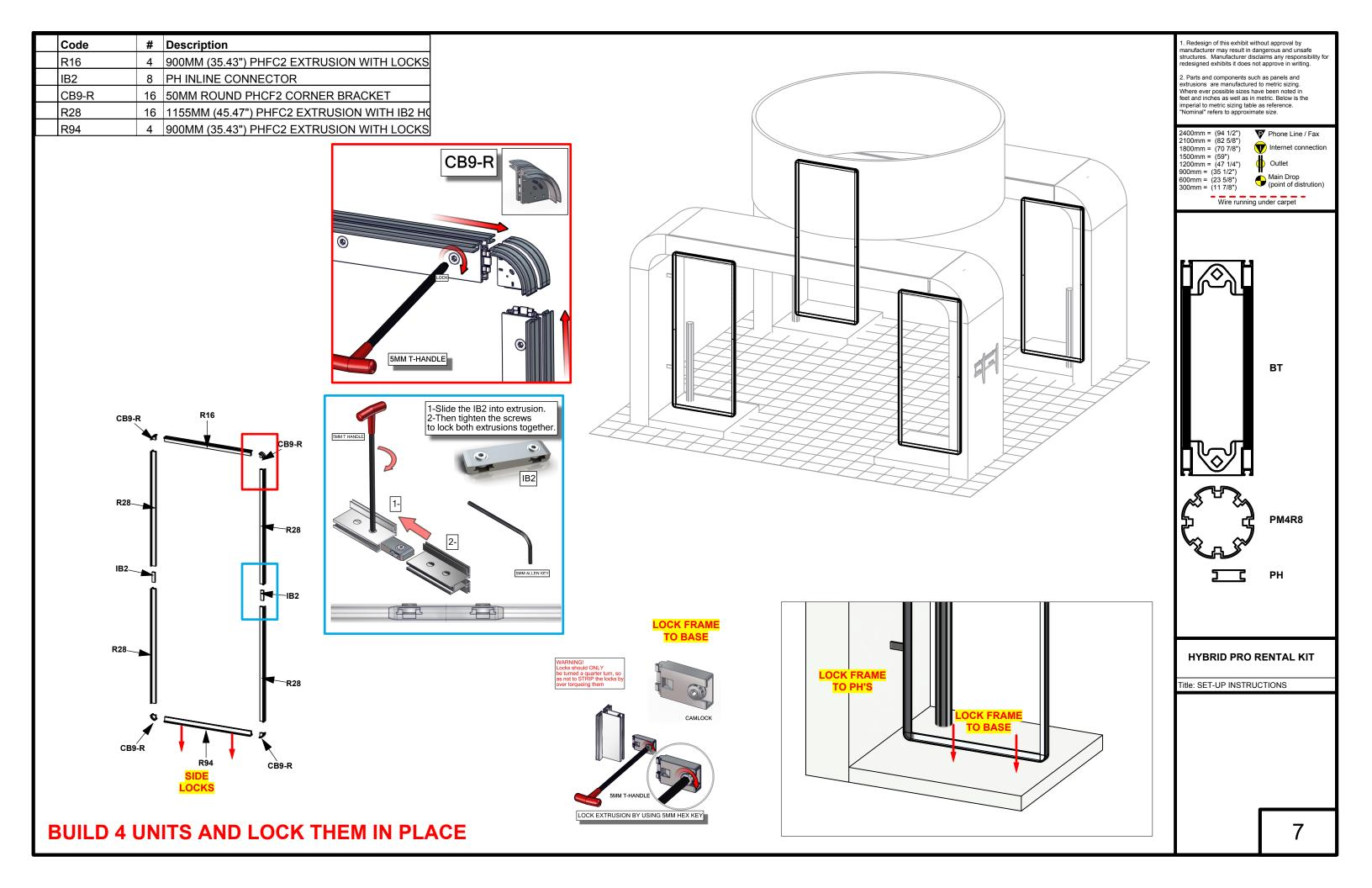


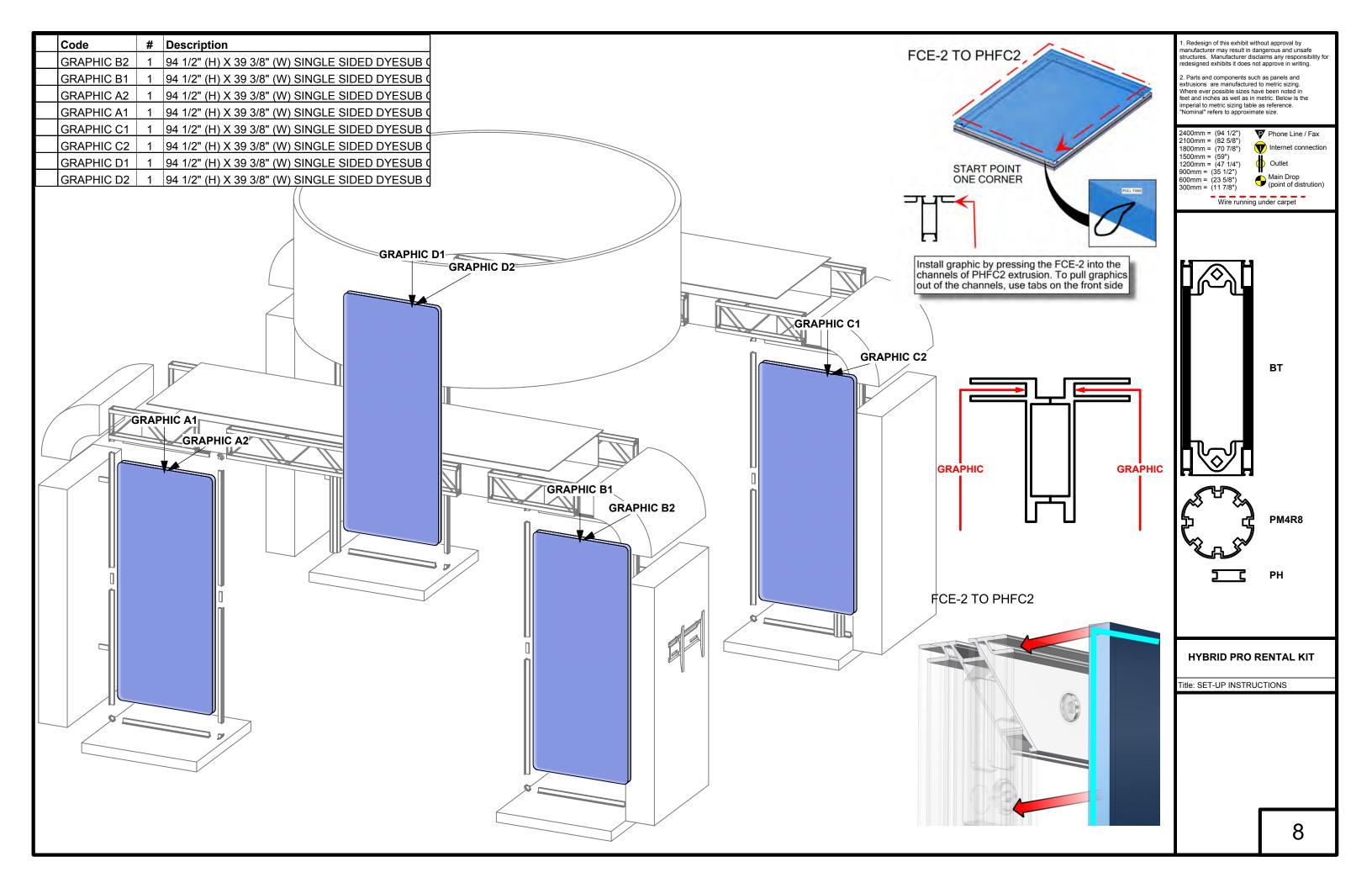
Code # Description R102			1. Redesign of this exhibit without approval by manufacturer may result in dangerous and unsafe structures. Manufacturer disclaims any responsibility for redesigned exhibits it does not approve in writing. 2. Parts and components such as panels and extrusions are manufactured to metric sizing. Where ever possible sizes have been noted in feet and inches as well as in metric. Below is the imperial to metric sizing table as reference. "Nominal" refers to approximate size. 2400mm = (94 1/2") 2100mm = (82 5/8") 1800mm = (70 7/8") 1500mm = (87 1/2") 900mm = (35 1/2") 600mm = (23 5/8") 300mm = (11 7/8") Wire running under carpet
	R95	R95	BT PM4R8
R95	R95	R102	HYBRID PRO RENTAL KIT Title: SET-UP INSTRUCTIONS
BUILD 4 UNITS			2

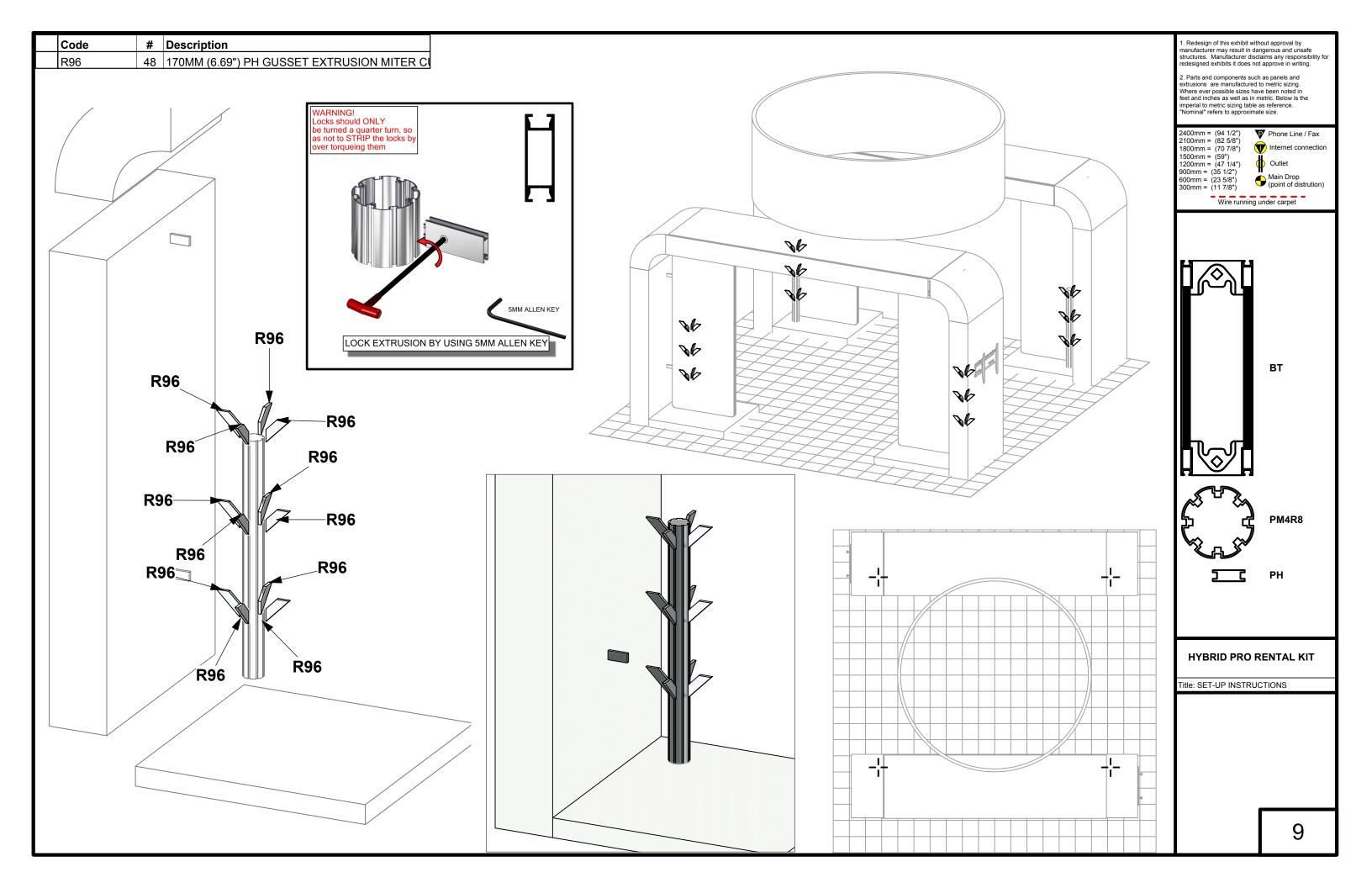


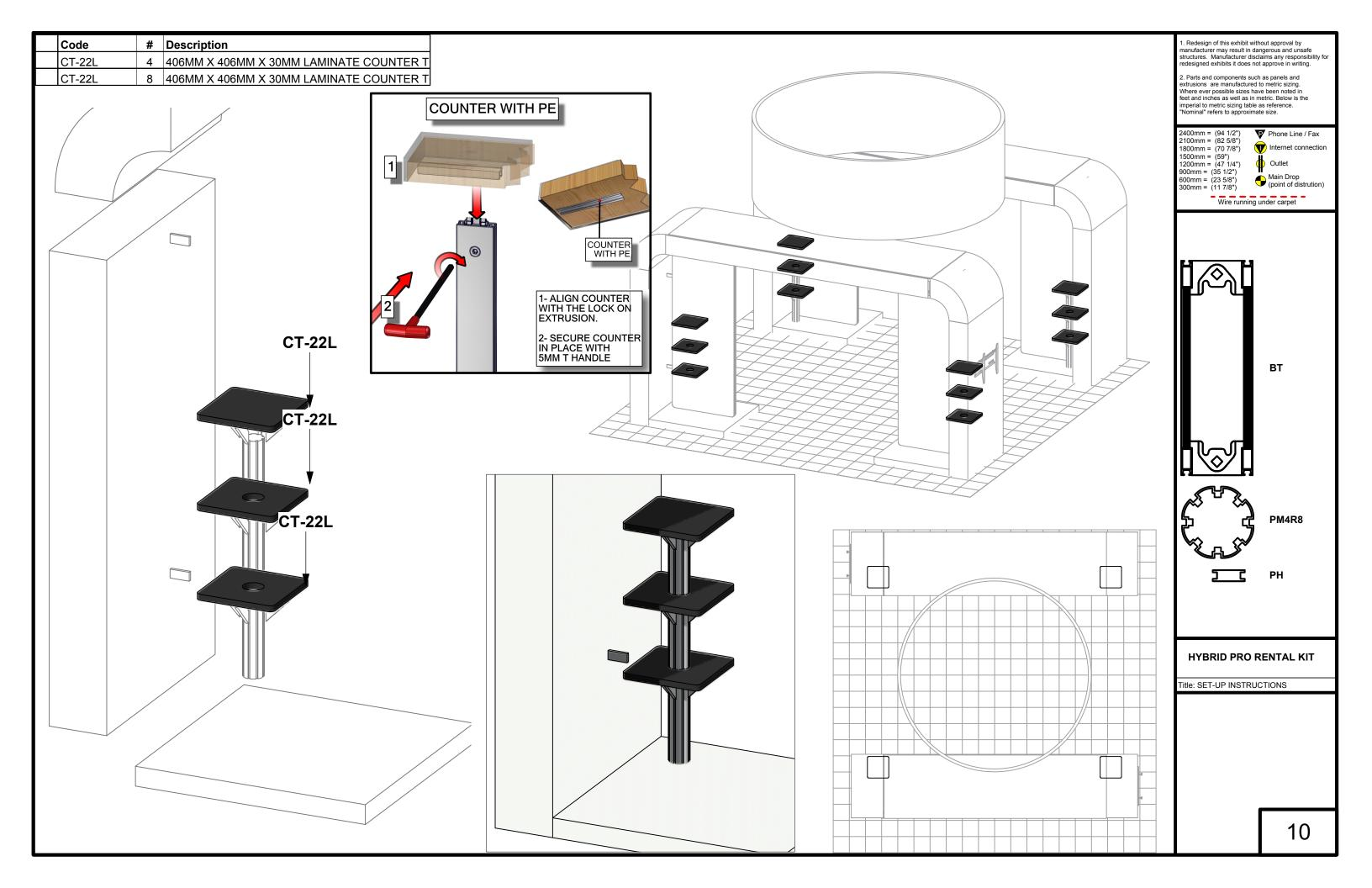


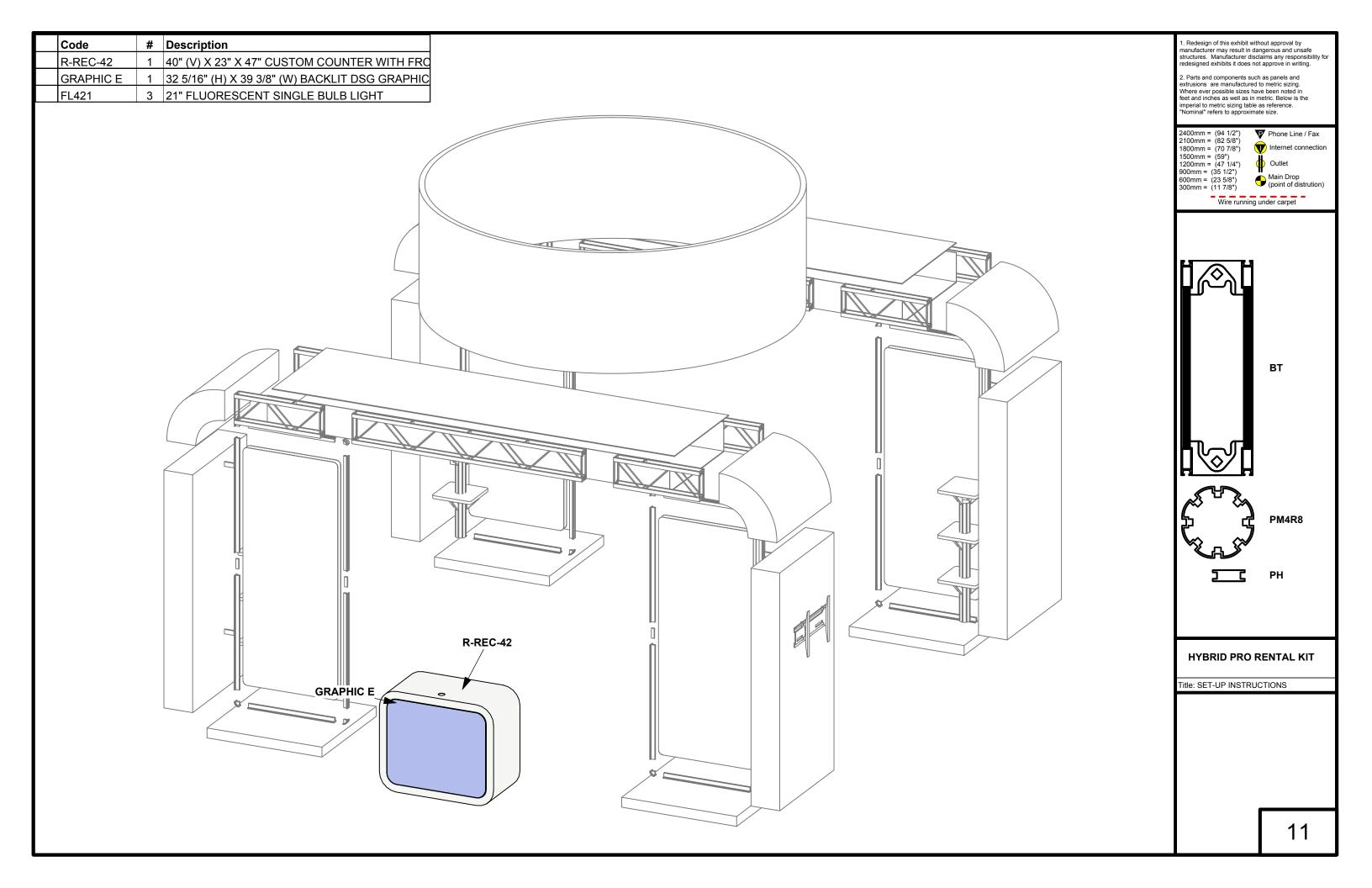




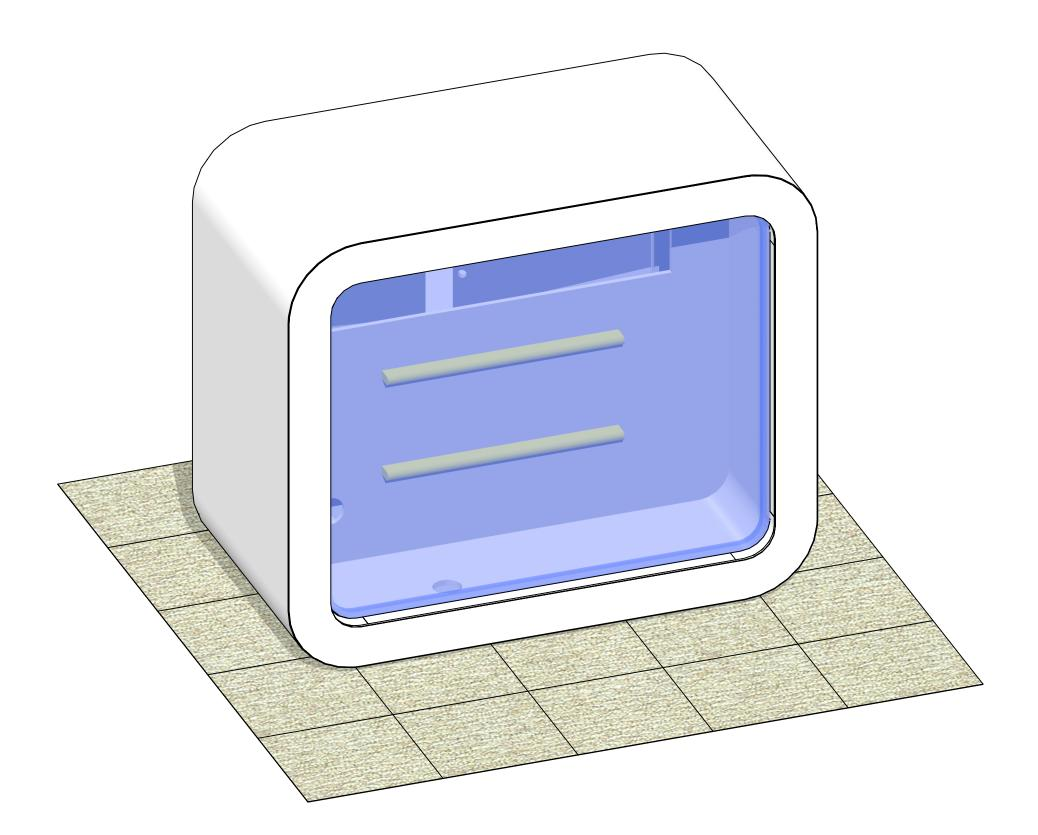


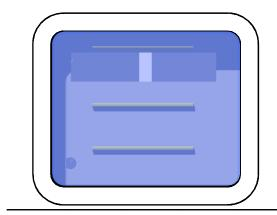






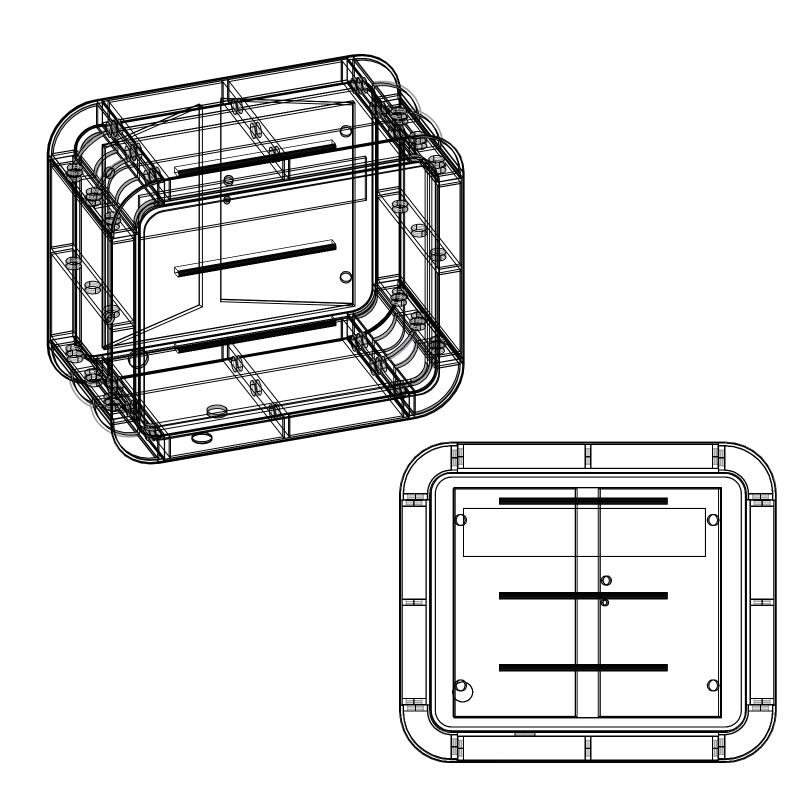
R-REC-42

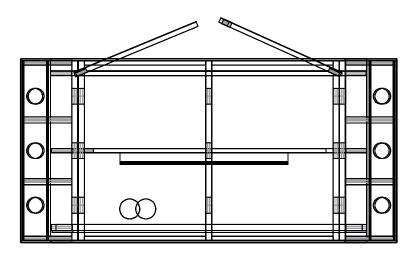





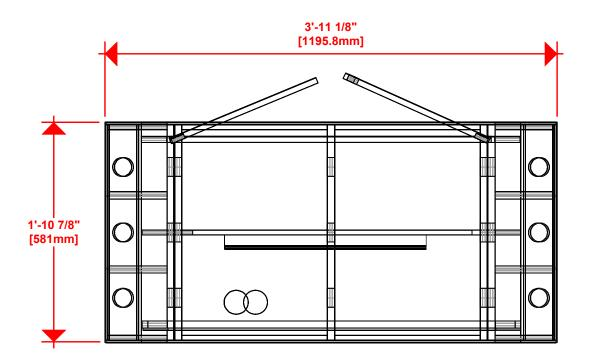
	$\mathbf{R} \boldsymbol{\Lambda}$
K ()	M
	IVI

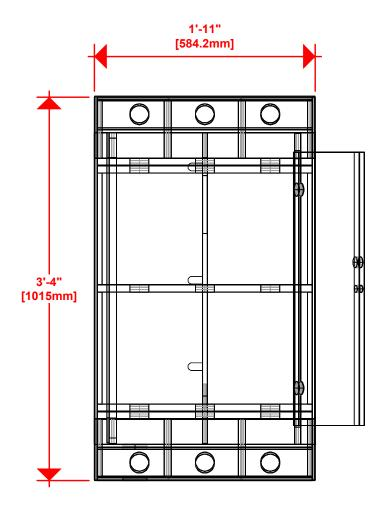
Code	#	Description
R-REC-42	1	40" (V) X 23" X 47" CUSTOM COUNTER WITH FRONT BACKLIT GRAPHIC
GRAPHIC E	1	32 5/16" (H) X 39 3/8" (W) BACKLIT DSG GRAPHIC ON 6MM PET-G WITH ROUNDED CORNERS
FL421	3	21" FLUORESCENT SINGLE BULB LIGHT











- Redesign of this exhibit without approval by manufacturer may result in dangerous and unsafe structures. Manufacturer disclaims any responsibility for redesigned exhibits it does not approve in writing.
- Parts and components such as panels and extrusions are manufactured to metric sizing. Where ever possible sizes have been noted in feet and inches as well as in metric. Below is the imperial to metric sizing table as reference. "Nominal" refers to approximate size.

2400mm = (94 1/2")
2100mm = (82 5/8")
1800mm = (70 7/8")
1500mm = (59")
1200mm = (47 1/4")
900mm = (35 1/2")
600mm = (23 5/8")
300mm = (11 7/8")

Phone Line / Fax

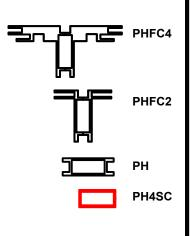
Internet connection
Outlet

Main Drop
(point of distrution)

Wire running under carpet



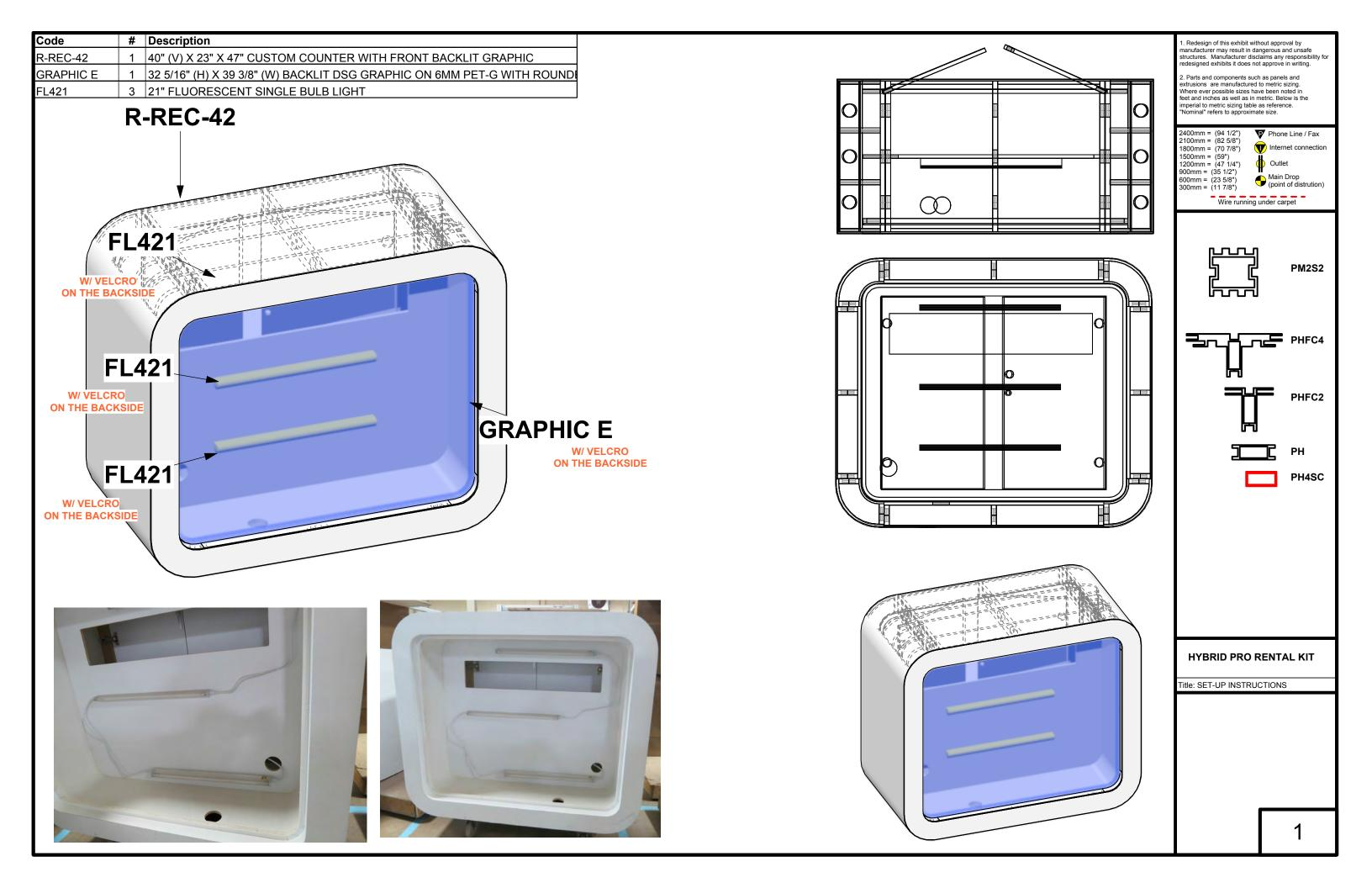
PM2S2



HYBRID PRO RENTAL KIT

Title: SET-UP INSTRUCTIONS

ΕP



PACKING INSTRUCTIONS



1 R-REC-42

CASE # 1





PACKING INSTRUCTIONS











(2) MONITOR MOUNTS

HARDWARE ITEMS

(2) CURVED PANELS

(1) PANEL 8X4X1

5 (1) PANEL 8X4X1

4 (16) R28, (4) R16


3 (48) R96, (4) R94

2 (2) R95

1 (2) R95

CASE # 1







- 3 (2) CURVED PANELS
- 2 (1) PANEL 8X4X1
- 1 (1) PANEL 8X4X1

CASE # 2

<u>_</u>	GREY FOAM FOLDED TO FILL EMPTY SPACES OR USED AS PROTECTION
<u>ii</u> ——	1/8" CARDBOARD SPACER (PUT IN BETWEEN EVERY PANEL)
	DIVIDER
	1/4" WHITE FOAM (USED AS PROTECTION DOOR PANELS W/ LOCKS)

















HARDWARE

- 6 (1) OCE W/ RING AND BAG WITH FABRIC
- 5 BASES 4X4X4
- 4 (6) SHELVES
- (6) SHELVES
- 2 (8) BT-900S
- 1 (4) BT-2400S





